PEARSON



Practice and Homework Book

Authors

Peggy Morrow

Maggie Martin Connell



Publisher

Mike Czukar

Publishing Team

Research and Communications Manager

Barbara Vogt

Claire Burnett Jon Maxfield Bronwyn Enright Ellen Davidson Cheri Westra Jane Schell Karen Alley Judy Wilson

Design

Word & Image Design Studio Inc.

Typesetting

Computer Composition of Canada Inc.

Copyright © 2010 Pearson Canada Inc., Toronto, Ontario.

All Rights Reserved. This publication is protected by copyright, and permission should be obtained from the publisher prior to any prohibited reproduction, storage in a retrieval system, or transmission in any form or by any means, electronic, mechanical, photocopying, recording, or likewise. For information regarding permission, write to the Permissions Department.

ISBN-13:978-0-321-49645-4 ISBN-10: 0-321-49645-0

Printed and bound in Canada.

1 2 3 4 5 -- WC -- 13 12 11 10 09

PEARSON

Contents

UNIT	Patterns	and Equations2
1	Lesson 1	Input/Output Machines2
	Lesson 2	Patterns from Tables4
	Lesson 4	Using Variables to Describe
		Patterns6
	Lesson 5	Plotting Points on a Coordinate
		Grid
	Lesson 6	Drawing the Graph of a Pattern 10
	Lesson 7	Understanding Equality12
	Lesson 8	Keeping Equations Balanced 14
UNIT	Understa	anding Number 16
2	Lesson 1	Exploring Large Numbers
4	Lesson 2	Numbers All Around Us18
	Lesson 3	Exploring Multiples
	Lesson 4	Prime and Composite Numbers 22
	Lesson 5	Investigating Factors
	Lesson 7	Order of Operations26
	Lesson 8	What Is an Integer?
	Lesson 9	Comparing and Ordering
		Integers
UNIT	Decimals	s
3	Lesson 1	Numbers to Thousandths
		and Beyond 32
	Lesson 2	Estimating Products and
		Quotients
	Lesson 3	Multiplying Decimals by a
		Whole Number
	Lesson 4	Multiplying a Decimal Less
		than 1 by a Whole Number
	Lesson 5	Dividing Decimals by a Whole
		Number
	Lesson 6	Dividing Decimals
	Lesson 7	Dividing a Decimal Less than 1
		by a Whole Number
UNIT	Angles a	nd Polygons46
4	Lesson 1	Naming Angles 46
	Lesson 2	Exploring Angles
	Lesson 3	Measuring Angles50
	Lesson 4	Drawing Angles52
	Lesson 6	Investigating Angles in a Triangle 54
	Lesson 7	Investigating Angles in a
		Quadrilateral

UNIT	Fractions	s, Ratios, and Percents58
5	Lesson 1	Mixed Numbers58
	Lesson 2	Converting between Mixed
		Numbers and Improper Fractions60
	Lesson 3	Comparing Mixed Numbers and
		Improper Fractions62
	Lesson 4	Exploring Ratios64
	Lesson 5	Equivalent Ratios66
	Lesson 7	Exploring Percents
	Lesson 8	Relating Fractions, Decimals,
		and Percents 70
UNIT	Geometr	y and Measurement72
6	Lesson 1	Exploring Triangles72
0	Lesson 2	Naming and Sorting Triangles
		by Angles 74
	Lesson 3	Drawing Triangles76
	Lesson 4	Investigating Polygons
	Lesson 5	Congruence in Regular Polygons 80
	Lesson 7	Perimeters of Polygons
	Lesson 8	Area of a Rectangle
	Lesson 9	Volume of a Rectangular Prism 86
UNIT	Data Ana	alysis and Probability88
(7)	Lesson 1	Using a Questionnaire to Gather
		Data
	Lesson 2	Conducting Experiments to Gather
		Data
	Lesson 3	Interpreting Graphs
	Lesson 4	Drawing Graphs
	Lesson 5	Choosing an Appropriate Graph 96
	Lesson 6 Lesson 7	Theoretical Probability
	Lesson /	Experimental Probability 100
UNIT	Transfor	mations 102
8	Lesson 1	Drawing Shapes on a Coordinate
	_	Grid102
	Lesson 2	Transformations on a Coordinate
		Grid104
	Lesson 3	Successive Transformations106
	Lesson 4	Combining Transformations108
	Lesson 5	Creating Designs110
	Math at I	Home113

To the Teacher

This Practice and Homework Book provides reinforcement of the concepts and skills explored in the *Pearson Math Makes Sense 6* program.

There are two sections in the book. The first section follows the sequence of *Math Makes Sense 6 Student Book*. It is intended for use throughout the year as you teach the program. A two-page spread supports the content of each core lesson in the Student Book.

In each Lesson:

Quick Review summarizes the math concepts and terminology of the Student Book lesson.	The right page is the "homework" page, to be completed by the student with the assistance of a family member:
Patterns from Tables	Practice
Value Image: Constraint of the section of the sect	For each table, write the numbers and the operations in the machine. a) $ \begin{array}{c c c c c c c c c c c c c c c c c c c $
For an input of 70, the output is: 70 ÷ 2 + 3 = 38 Try These 1. Each table of values shows the input and output from a machine with 1 operation. Write the number and the operation in each machine.	a)
a) b) b) c)	in the machine. 25 15 30 18 35 21 numbers. c) Predict the output when the input is 100.
y These presents estions the student can	Stretch Your Thinking Stretch Your Thinking The first 5 input numbers for the maching 5227, 2577, 2627, 2677, and 2727.* • • Stretch Your Thinking presents an extension question. Write the numbers and the operations in the write the numbers and the operations in the
e to check understanding the math concepts and ills in each lesson.	

Math at Home

The second section of the book, on pages 113 to 124, consists of 3 pull-out **Math at Home** magazines. These fun pages contain intriguing activities, puzzles, rhymes, and games to encourage home involvement. The perforated design lets you remove, fold, and send home this eight-page magazine after the student has completed units 3, 6, and 8.

Try qu us of

To the Family

This book will help your child practise the math concepts and skills that have been explored in the classroom. As you assist your child to complete each page, you have an opportunity to become involved in your child's mathematical learning.

The left page of each lesson contains a summary of the main concepts and terminology of the lesson. Use this page with your child to review the work done in class. The right page contains practice.

Here are some ways you can help:

- With your child, read over the Quick Review. Encourage your child to talk about the content and explain it to you in his or her own words.
- Read the instructions with (or for) your child to ensure your child understands what to do.
- Encourage your child to explain his or her thinking.
- Some of the pages require specific materials. You may wish to gather items such as a centimetre ruler, index cards, a measuring tape, scissors, cubes numbered from 1 to 6, and paper clips.

Many of the Practice sections contain games that will also improve your child's math skills. You may have other ideas for activities your child can share with the rest of the class.

The Math at Home pull-out pages 113 to 124 provide more fun activities.



Input/Output Machines

Input -

Quick Review

This is an **Input/Output machine**. It can be used to make a growing pattern.

Each input is multiplied by 9 to get the output.

If you input 1, the output is 9. If you input 2, the output is 18.

The pattern rule for the output is:
 Input
 Output

 1
 9

 2
 18

 3
 27

 4
 36

 5
 45

→ Output

Start at 9. Add 9 each time.

Try These

1. Complete the table of values for each Input/Output machine.

b)

a)

Input \rightarrow +8 \rightarrow Output

Input	Output
17	
16	
15	
14	
13	
12	
11	

Input \rightarrow	$\div 4$ \rightarrow Output	ut

Input	Output
40	
36	
32	
28	
24	
20	
16	

- **2.** Look at the tables of values in question 1. Write the pattern rule for each group of terms.
 - a) the output numbers in part a) _____
 - **b)** the input numbers in part b) _____

- 1. Complete the table of values for each Input/Output machine.
 - a)

Input \rightarrow -11 \rightarrow Output		
Input	Output	
93		
90		
87		
84		
81 ^^^^^^	٨٨٨٨٨٨٨	

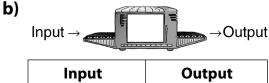
all a signal

b)	Input →	
	Input	Output
	305	
	310	
	315	
	320	
	325	
	μννννννννννν	haaaaaaaaaaaaaaaaaaaaaaaaaaaaaaaaaaaaaa

.

2. Look at the tables of values. Write the number and the operation in each machine.

Input →	→Output
Input	Output
840	42
800	40
760	38
720	36
680	34



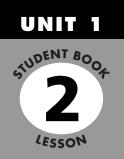
Input	Output
11	143
20	260
29	377
38	494
47	611

Stretch Your Thinking

The table of values shows the Input/Output from a machine.

- **a)** Write the number and operation for the machine.
- **b)** Write the pattern rule for the input numbers.
- c) Write the pattern rule for the output numbers.

Input	Output	
3456	1152	
3531	1177	
3606	1202	
3681	1227	
3756	1252	



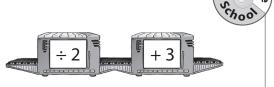
Patterns from Tables

Quick Review

This Input/Output machine divides each input by 2, then adds 3.

The pattern rule that relates the input to the output is: Divide the input by 2. Then add 3.

We can use this rule to predict the output for any input. For an input of 70, the output is: $70 \div 2 + 3 = 38$



Input	Output
20	13
30	18
40	23
50	28
60	33

Try These

1. Each table of values shows the input and output from a machine with 1 operation. Write the number and the operation in each machine.



4

6

8

10

Input	Output
2	4

8

12

16

20

b)	



Input	Output
24	6
20	5
16	4
12	3
8	2

2. Write the pattern rule that relates the input to the output for each table of values in question 1.



1. Each table shows the input and output from a machine with 2 operations.



c)

For each table, write the numbers and the operations in the machine.

a)	Input	Output
	4	25
	5	32
	6	39
	7	46

b)	Input	Output
	50	20
	55	22
	60	24
	65	26

Input	Output
7	26
8	28
9	30
10	32

- **2.** Write the pattern rule that relates the input to the output for each table in question 1.
 - a) _____
 - b) _____
- **3.** This table shows the input and output from a machine with 2 operations.

c) _____

- a) Write the numbers and the operations in the machine.
 b) Write the next 3 input and output numbers.
 c) Predict the output when the input is 100.
- Stretch Your Thinking

The first 5 input numbers for the machine are:

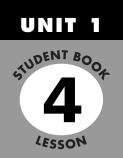
2527, 2577, 2627, 2677, and 2727.

The first 5 output numbers for the machine are:

5061, 5161, 5261, 5361, and 5461.

Write the numbers and the operations in the machine.





Using Variables to Describe Patterns

Quick Review

The pattern rule for the output is: Start at 5. Add 2 each time. This suggests the input numbers are multiplied by 2.

Multiply input 3 by 2: $3 \times 2 = 6$ To get output 9, add 3. The pattern rule that relates the input to the output is: Multiply by 2. Then add 3.

We can use a variable in an expression to represent this rule.

Let the letter *n* represent any input number.

Then, the expression 2n + 3 relates the input to the output.

	100
Input	Output
1	5
2	7
3	9
4	11
5	13

Input	Output
1	$2 \times 1 + 3 = 5$
2	$2 \times 2 + 3 = 7$
3	$2 \times 3 + 3 = 9$
4	$2 \times 4 + 3 = 11$
5	$2 \times 5 + 3 = 13$
	:
n	$2 \times n + 3$
	•

c)

Try These

1. Complete each table of values, then write an expression that relates the input to the output.

a)	Input	Output
•	1	3
	2	8
	3	13
	4	18
	5	23
	6	
	7	
	8	
	9	

b)	Input	Output
	1	9
	2	14
	3	19
	4	24
	5	24 29
Γ	6	
	7	

Input	Output
0	4
1	10
2	16
3	22
4	28
5	

1. Here is a pattern of triangles.

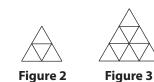




Figure 1

Figure 4

- a) Complete the table.
- **b)** Write the pattern rule.
- c) Write an expression for the pattern.
- **d)** Find the number of triangles in the 8th figure.

Figure	Number of Triangles
1	
2	
3	
4	

2. For each table of values, write an expression to represent the pattern.

b)

a)	Input	Output
	1	1
	2	5
	3	9
	4	13

Input	Output
2	4
3	9
4	14
5	19

Stretch Your Thinking

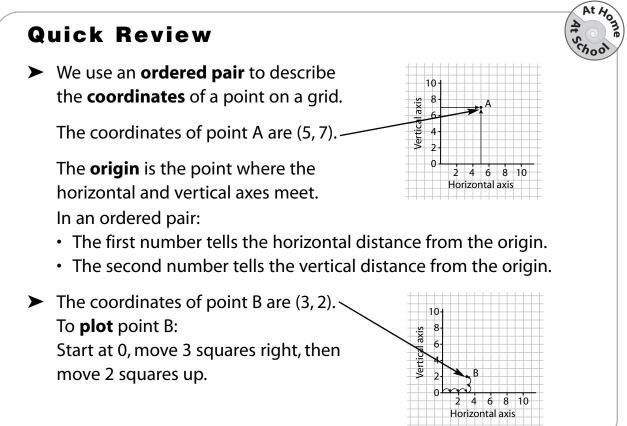
- a) Use the expression 7n + 10 to complete the table.
- **b)** Write and solve a story problem that matches the pattern.

Number	Amount (\$)
0	
1	
2	
3	
4	

.



Plotting Points on a Coordinate Grid



Try These

 a) Name the letter on the grid represented by each ordered pair.

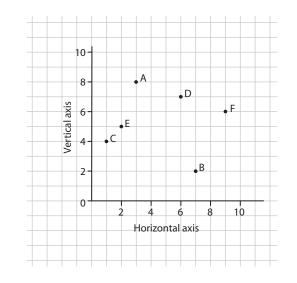
(2,5) ____ (6,7) ____ (1,4) ____

(9,6) ____ (7,2) ____ (3,8) ____

b) Plot each point on the grid.

G(5, 4), H(10, 10), I(0, 9),

J(0, 2), K(8, 1), L(10, 4)



 Plot each set of ordered pairs on the coordinate grid.
 Join the points in order.
 Join the last point to the first point.
 Name each polygon you have drawn.
 A: (8, 6), (6, 6), (6, 8), (8, 8)

B: (0, 3), (4, 0), (6, 0), (2, 3)

C: (1, 6), (1, 10), (4, 10), (4, 6)

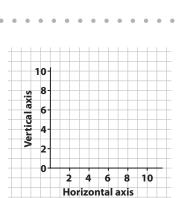
D: (7, 1), (6, 3), (8, 5), (10, 3), (9, 1)

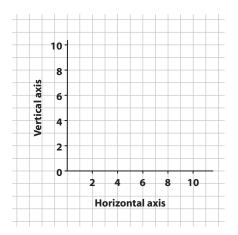
 Plot 6 points on the grid. Label the points A to F. Record the ordered pairs.

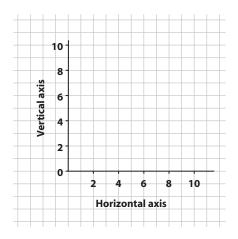
A:	В:
C:	D:
E:	F:

Stretch Your Thinking

(2, 5) and (7, 5) are 2 vertices of a parallelogram with area 10 square units.Plot the points for the 2 given vertices.What are the coordinates of the other vertices?Give as many answers as you can.

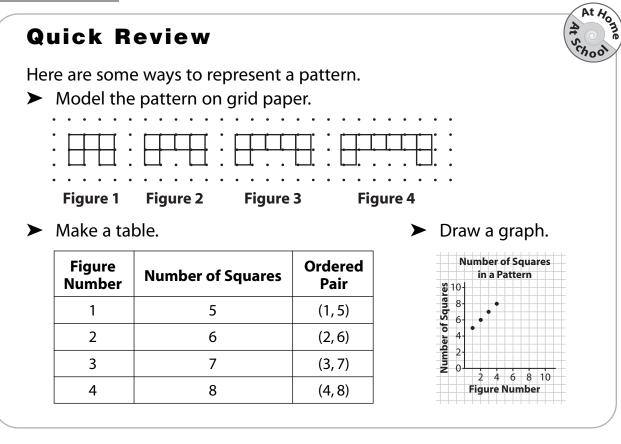






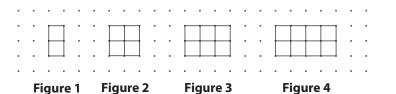


Drawing the Graph of a Pattern



Try These

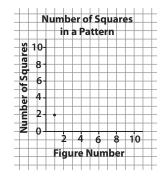
1. Henry made this pattern.



a) Complete the table.

Figure Number	Number of Squares	Ordered Pair
1	2	(1, 2)

b) Graph the pattern




1. a) Describe the relationship shown
in the table.Figure NumNumber of S

Figure Number	1	2	3	4	5
Number of Squares	1	3	5	7	9

.

b) Draw squares on the grid to model the pattern.



- c) Graph the pattern.
- **d)** How many squares are needed for Figure 10?
- e) Which figure has 29 squares?
- f) Which figure has 51 squares?
- Number of Squares

 in a Pattern

 10

 30

 30

 30

 30

 30

 30

 30

 30

 30

 30

 30

 30

 30

 30

 30

 30

 30

 30

 30

 30

 30

 30

 30

 30

 30

 30

 30

 30

 30

 30

 30

 30

 30

 30

 30

 30

 30

 30

 30

 30

 30

 30

 30

 30

 30

 30

 30

 30

 30

 30 </t
- **2.** Draw a pattern to model
the data in the table.Figure Number123Number of Triangles124

• • • •	• • • •	• • • •	• • • •	• • • • • •
• • • • •	• • • •	• • • •	• • • • •	• • • • • •
• • • •	• • • •	• • • •	• • • •	• • • • • •

Stretch Your Thinking

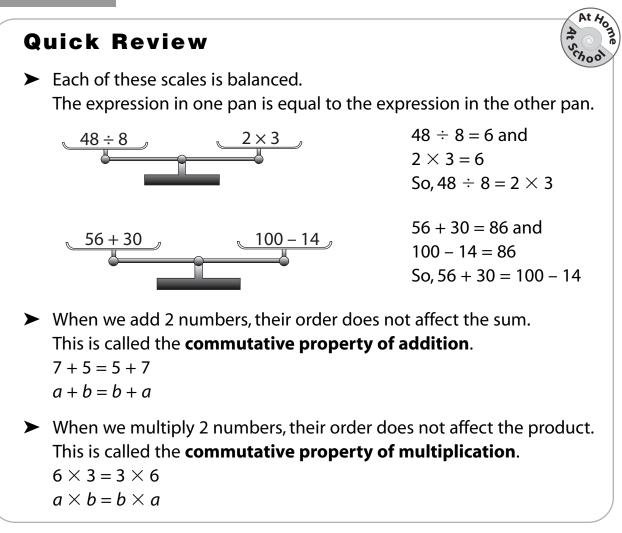
Use the table in question 2. How many triangles are in Figure 10? _____

Which figure has 8192 triangles? _____

4

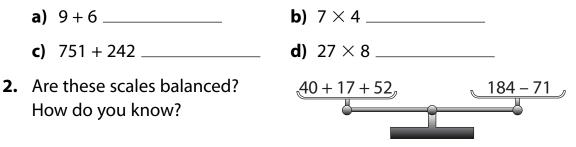


Understanding Equality



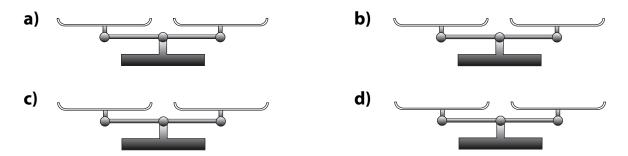
Try These

1. Rewrite each expression using a commutative property.



1. Work with a partner.

Write an expression in one pan of a balance scale. Your partner writes a different expression to balance the scale. Continue with each balance scale. Switch roles at each turn.



2. Draw a line to join pairs of expressions that balance.

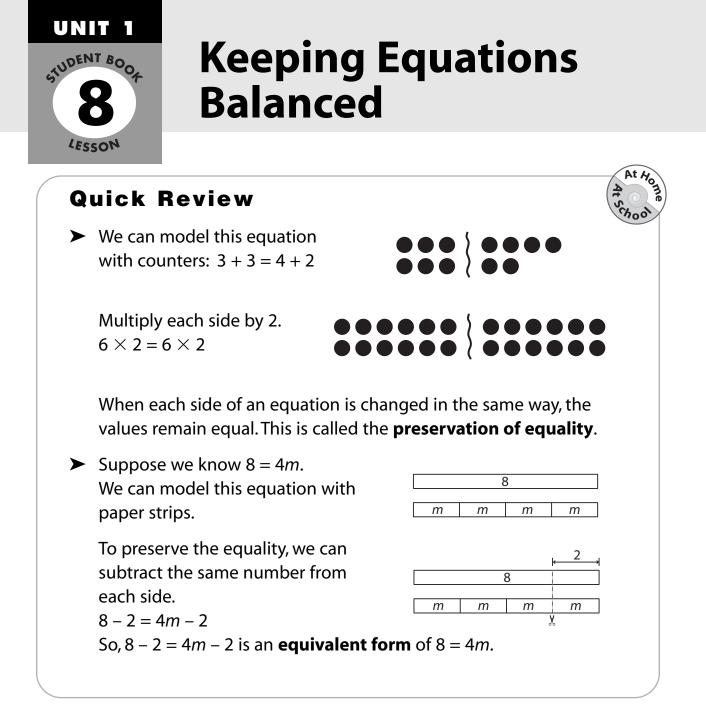
a)	Express	ions	b)	Expres	sions
	8 × 9	2×53		764 – 320	4000 – 48
	522 ÷ 9	24 + 76		76 × 52	18 ÷ 3
	75 + 31	314 – 242		36 ÷ 6	5 imes 25
	10 × 10	29 × 2		52 + 73	4 × 111

Stretch Your Thinking

Write 3 equal expressions for each expression below.

a) 57 + 46 - 31 b) $45 \times 2 + 17$ c) $425 \div 5 + 36$

.



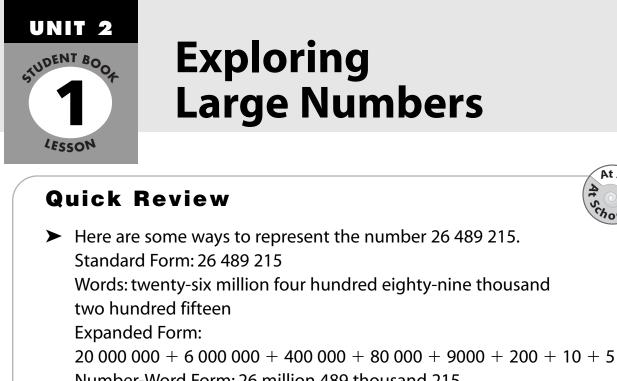
Try These

1. Model each equation with counters. Use counters to model the preservation of equality. Record your work.

a)
$$3 + 2 = 1 + 4$$
 b) $18 \div 3 = 3 \times 2$

	b)
Use subtraction to preserve the	equality of each equation in question
a)	b)
a) Write an equation for each d	iagram.
i) 2	ii) 4
n n n n	У У
 b) Use multiplication to preserv Record your work. 	e the equality of each equation.

a) 5y = 20b) $20 \div 5 = 8 - 4$ c) $8 \times 6 = 12 \times 4$ d) 5 + 19 = 6s



Number-Word Form: 26 million 489 thousand 215 Place-Value Chart:

Million	s Perio	d	Thousar	nds Peri	iod	Units	Period		
Hundreds	Tens	Ones	Hundreds	s Tens Ones		5 Hundreds Ten		Ones	
	2	6	4	8	9	2	1	5	

The place-value chart can be extended to the left to show greater whole numbers.

Tri	illion	S	Bi	llion	s	Millions		Thousands		Units				
Н	Т	0	Η	Т	0	Η	Т	0	Η	Т	0	Η	Т	0

Try These

•

- 1. Write each number in standard form.
 - a) 7 million 481 thousand 624
 - **b)** 3 000 000 + 200 000 000 + 600 000 + 20 000 + 9
 - c) four million six hundred sixty-two thousand eighty-two
- 2. Write the value of each underlined digit.
 - **a)** 72 348 675 125 _____ **b)** 494 434 434 _____

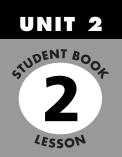
1. Complete the chart.

Standard Form	Expanded Form	Number-Word Form
3 267 417		
	4 000 000 + 600 000 + 4000 + 90 + 2	
		625 million 227 thousand 282

- 2. Write each number in words.
 - a) 62 430 021 _____
 - **b)** 5 602 347 189
 - **c)** 25 482 617
- **3.** Find 2 large numbers in a newspaper or magazine. Write each number in as many ways as you can.
 - a) _____
 - b) _____

Stretch Your Thinking

Represent and describe the number 1 trillion in as many ways as you can.



Numbers All Around Us

Quick Review



We add, subtract, multiply, or divide with numbers to solve problems. Addition, subtraction, multiplication, and division are *operations*.

When the numbers in a problem are large, we use a calculator.

This table shows the numbers of people who attended football games in October. What is the total number of people who attended the games? Use a calculator.

Date	Number of People
Oct. 5	2542
Oct. 12	1967
Oct. 19	2038
Oct. 26	1872

To find how many people attended the games, add:

2542 + 1967 + 2038 + 1872 = 8419

There were 8419 people who attended the football games.

Estimate to check if the answer is reasonable.
 2500 + 2000 + 2000 + 1900 = 8400
 8419 is close to 8400, so the answer is reasonable.

Try These

- Suki is stacking 48-kg boxes in a freight elevator. The elevator can hold a maximum of 456 kg. How many boxes can Suki stack in the elevator?
- A package of dental floss has 175 m of floss.
 Dr. Pierre bought 150 packages to give to his patients.
 How many metres of dental floss is that?

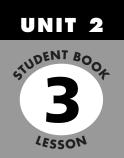
1. A daily newspaper has a circulation of 3 679 000 copies per day. If 1 day's papers are distributed evenly among 13 cities, how many copies would each city receive?

.

- 2. Manny's dog spent 4 days in a veterinary hospital. Manny paid \$1585 for the surgery, \$16.25 a day for board, and \$49.75 for medicine. What was Manny's total bill?
- Flight 168 carries 54 passengers, each with 2 suitcases.
 Each suitcase has a mass of about 16 kg.
 The airplane was built to carry 2250 kg of luggage.
 Is the flight over or under the limit? Explain.
- **4.** Edgar's corn field is 896 m long and 742 m wide. What is the area of Edgar's corn field?

Stretch Your Thinking

Write a 2-step problem that requires 2 different operations to solve. Estimate to check if the answer is reasonable.



Exploring Multiples

1

Quick Review



To find the **multiples** of a number, start at that number and count on by the number. 2(3) 4 | 5(6) 7 | 8(9) 10

The multiples of 5 are: 5, 10, 15, 20, 25, 30, 35, 40, ...

31 32 33 34 35 36 37 38 39 40 The multiples of 3 are: 3, 6, 9, 12, 15, 18, 21, 24, 27, 30, 33, 36, 39, ...

15 and 30 appear in both lists. They are **common multiples** of 5 and 3.

Each common multiple of 5 and 3 is divisible by 5 and by 3.

Try These

- 1. List the first 6 multiples of each number.
 - a) 4 _____ b) 9 ____
 - **c)** 25 _____ **d)** 6 _____
 - e) 12 _____ f) 100 _____
- **2.** Use the hundred chart. Colour the multiples of 7. Circle the multiples of 3. What are the common multiples of 7 and 3 on the chart?

1	2	3	4	5	6	7	8	9	10
11	12	13	14	15	16	17	18	19	20
21	22	23	24	25	26	27	28	29	30
31	32	33	34	35	36	37	38	39	40
41	42	43	44	45	46	47	48	49	50
51	52	53	54	55	56	57	58	59	60
61	62	63	64	65	66	67	68	69	70
71	72	73	74	75	76	77	78	79	80
81	82	83	84	85	86	87	88	89	90
91	92	93	94	95	96	97	98	99	100

11 12 13 14 15 16 17 18 19 20

21) 22 23 24) 25 26 27) 28 29 30)

1. Write the first 10 multiples of each pair of numbers. Circle the common multiples of each pair.

	a) 6:	
	8:	
	b) 4:	
	7:	
2.	Sort these numbers in the Venn diagram.	Multiples of 4 Multiples of 6
	20, 33, 36, 88, 64, 48,	
	68, 78, 84, 32, 76, 90,	

3. Find all the common multiples of 8 and 12 that are less than 100.

4. Find the first 3 common multiples of each set of numbers.

a) 2, 3, and 9 _____ **b)** 2, 3, and 5 _____

c) 4, 5, and 10 _____ **d)** 6, 7, and 8 _____

5. Use a calculator. Find the first common multiple of each pair of numbers.

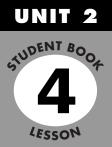
a) 16 and 18 _____ **b)** 12 and 16 _____

c) 12 and 15 _____ d) 11 and 12 _____

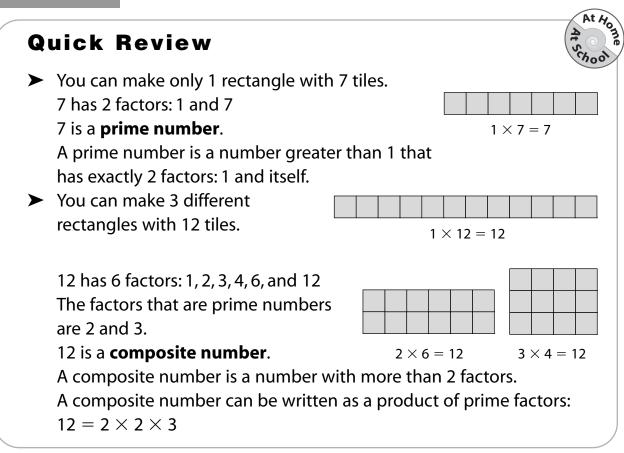
Stretch Your Thinking

12, 54, 65, 42, 66, 102

Bethany wears jeans every 2 days. She wears running shoes every 3 days. If she wears jeans with running shoes on May 1, what are the next 3 dates on which she will wear both jeans and running shoes?



Prime and Composite Numbers



Try These

- 1. List all the factors of each number.
 - a) 15 _____ b) 18 _____ c) 27 _____

- d) 34 _____ e) 8 _____ f) 5 ____
- 2. Tell if each number in question 1 is prime or composite.
 - a) _____ b) _____ c) ____
 - d) _____ e) ____ f) ____
- **3.** Write 2 numbers less than 50 that have exactly 3 factors.

1. Play this game with a partner.

You will need 6 number cubes, each labelled 1 to 6.

Each player's turn lasts until the total rolled on the number cubes is a prime number.

The object of the game is to roll a prime number total using the least number of rolls.

- On each roll, you may choose to use from 2 to 6 number cubes. The number of rolls needed to reach a prime number is your score for that round.
- ► The player with the lower score at the end of 5 rounds wins.
- 2. Three numbers between 80 and 100 are prime numbers.

What numbers are they? _____

3. Eight numbers between 31 and 41 are composite numbers.

What numbers are they? _____

4. Use the table to sort the numbers from 30 to 50.

	Odd	Even
Prime		
Composite		

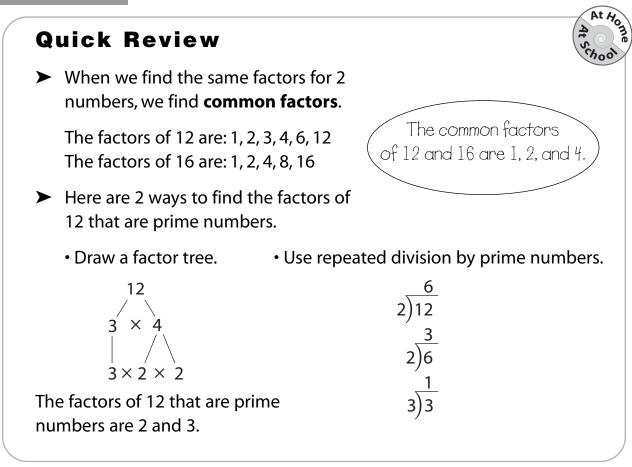
Stretch Your Thinking

Write the ages of 6 relatives.

Tell whether each age is a prime number or a composite number.

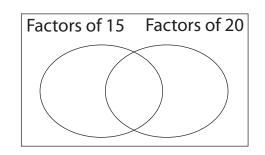


Investigating Factors



Try These

- Use the Venn diagram to show the factors of 15 and 20.
 What are the common factors? ______
- **2.** Find all the factors of each number.
 - **a)** 36 _____
 - **b)** 45 _____
 - **c)** 60 _____

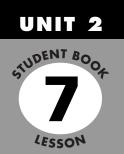


1. Find the common factors of each pair of numbers.

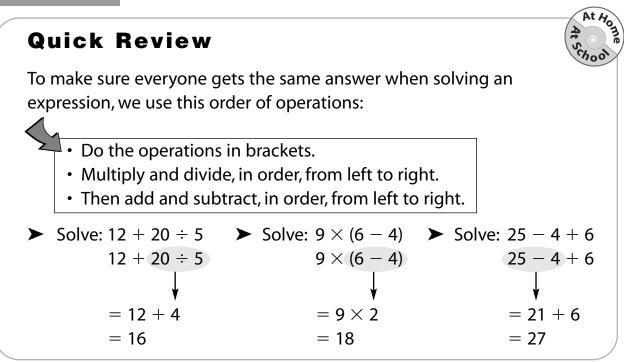
. . . .

	a)	30, 50		
	b)	16, 42		
2.	Fin	d the factors of each	number that are prime.	
	a)	45	b) 32	c) 70
	Fac	ctors that are prime:	Factor that is prime:	Factors that are prime:
		, ,		,,
S	tret	ch Your Thinking)	
	-		• • • • • • • • • • • • • •	

Draw 3 different factor trees for 72.



Order of Operations



Try These

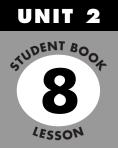
- **1.** Solve each expression. Use the order of operations.
 - a) $15 + 7 \times 2 =$ b) $34 6 \div 3 =$ c) $35 + 15 \times 2 =$
 - **d)** $30 \div (2 + 3) =$ **e)** $44 \div 11 + 4 =$ **f)** $(14 \div 7) \times 4 =$
 - **g)** $24 + (16 \div 8) =$ ___ **h)** (17 + 2) 14 =___ **i)** $3 \times 9 4 =$ ____
- 2. Use mental math to solve.
 - a) $2 \times 9 3 + 4 =$ b) $5 + 150 \div 25 =$ c) $30 + 30 \div 6 =$ d) $(8 \times 9) (8 \times 8) =$
 - e) $24 \div 12 \times 9 =$ ____ f) $(200 + 400) \times 2 =$ ____
 - **g)** $18 \div 2 \times 2 =$ **h)** $4 \times (3 \times 5) =$
 - i) 12 + 6 2 = j) $(50 + 100) \times 2 100 =$

- **1.** Solve each expression.
 - a) $48 \div 12 \div 2 =$ ____ b) $8 \times (10 4) =$ ___ c) $28 12 \div 4 =$ ____ d) $7 \times (3 + 2) =$ ____ e) $16 \div 2 \times 9 =$ ____ f) $15 \div (3 \times 5) =$ ____

- 2. Use brackets to make each number sentence true.
 - **a)** $2 \times 3 + 6 = 18$ **b)** $20 \times 15 2 = 260$
 - **c)** $5 + 4 \div 3 = 3$ **d)** $12 + 10 \div 11 = 2$
 - **e)** $6 + 8 \div 2 = 10$ **f)** $5 \times 4 \div 2 = 10$
- **3.** Write a number sentence to show the order of operations you use to solve each problem.
 - a) Sandar bought 4 bags of chips at \$2.99 each.She used a \$2.00 coupon to pay part of the cost.How much did Sandar pay for the chips?
 - b) The decorating committee needs 3 balloons for each of 15 tables. They also need 20 balloons for each of the 4 walls of the room. How many balloons does the committee need?

Stretch Your Thinking

You and 3 friends order a pizza, 4 large drinks, and a loaf of cheese bread. You split the cost evenly with your friends. What order of operations would you use to find out how much each person should pay?



What Is an Integer?

(Quick Review	AT HO
	 Numbers such as +16 and -12 are integers. +16 is a positive integer. -12 is a negative integer. 	100
		ents +4. ents –4.
	We can show integers on a number line.	
	-6 -5 -4 -3 -2 -1 0 1 2 3 4 5 6	├ 5
	The arrow on the number line represents –5. –5 is a negative integer. We say, "Negative 5."	
	► +3 and -3 are opposite integers . They are the same distance from 0 and are on opposite 3 units $3 units-3 0 +3$	e sides of 0.
T	They are the same distance from 0 and are on opposite $3 \text{ units} \qquad 3 \text{ units} \qquad \qquad$	e sides of 0.
	They are the same distance from 0 and are on opposite 3 units 3 units -3 0 +3 Try These	e sides of 0.
	They are the same distance from 0 and are on opposite 3 units + 3 units + -3 = 0 + 3 Try These 1. Write the integers modelled by each set of tiles.	e sides of 0.
	They are the same distance from 0 and are on opposite 3 units 3 units -3 0 +3 Try These	e sides of 0.
1.	They are the same distance from 0 and are on opposite $3 \text{ units} \qquad 3 \text{ units} \qquad 4 \text{ units} \qquad 4$	e sides of 0.
1.	They are the same distance from 0 and are on opposite 3 units + 3 units -3 0 +3 Try These 1. Write the integers modelled by each set of tiles.	

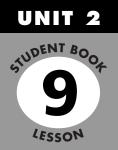
- **1.** Write an integer to represent each situation.
 - a) Sal withdrew \$45 from his savings account.

- **b)** Ethanol freezes at minus 114°C.
- c) Justina earned \$35 babysitting.
- Write the opposite of each integer. Mark each pair of integers on the number line.

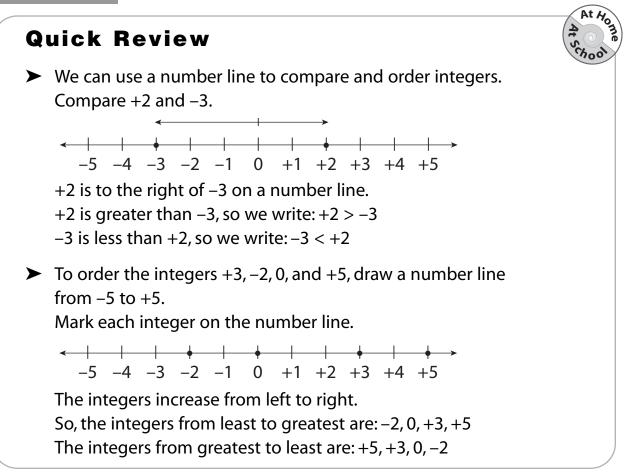
	a)	+4	-5	-4	-3	-2	-1	0	1	2	3	4	5
	b)	-2	-5		-3	-2	-1	0	1	2	3	4	5
	c)	+1	-5		-3	-2	-1	0	1	2	3	4	5
3.	Exp	olain.											
	a)	If +9 represents 9 step	s forv	ward	, wha	at do	es –9	9 rep	rese	nt?			
	b)	If –5 represents 5 dollars spent, what does +5 represent?											
	c)	lf +14 represents 14 flo	oors l	up, w	hat o	does	–6 r	epre	sent	?			

Stretch Your Thinking

Find examples of unusual temperatures, such as boiling and freezing points of various liquids, on other planets. Record your findings.

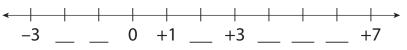


Comparing and Ordering Integers

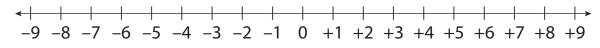


Try These

1. Fill in the missing integers.



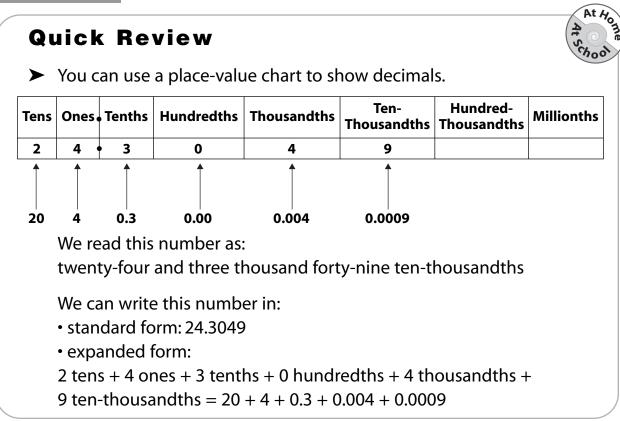
- Use > or < between the integers.
 Use the number line to help you.
 - **a)** +9 ______ 0 **b)** +7 ______ +2 **c)** -2 ______ +8
 - **d)** -8 _____ -1 **e)** +4 _____ +8 **f)** +3 _____ -6



1. Circle the least integer in each set. **b**) 0, +5, -7 **c**) -8, +8, -9, +9 **a)** +12, +3, +8 **d)** +6, -4, -2, 0 **e)** -10, -3, +3, 0 **f)** -5, +10, -20, +402. Order the integers in each set from least to greatest. **a)** 0, +8, -8 _____ **b)** -5, +2, -9 _____ **c)** -20, +1, -1 _____ **d)** -27, -33, +30, -24 _____ **3.** Order the integers in each set from greatest to least. **a)** +2, +4, -3 _____ **b)** -3, +1, -4 _____ **c)** +2, +7, -18 _____ **d)** 0, +20, -50, -60 _____ **4. a)** Which of these integers are greater than -7? -2, +1, -9, -4 _____ **b**) Which of these integers are less than –8? -4, -11, -14, +2 _____ **5.** a) Name 3 integers greater than –11. **b)** Name 3 integers less than -4. Stretch Your Thinking Use a number line. Find the integer that is: a) halfway between –6 and +6 _____ b) 3 more than –4 _____ c) halfway between -5 and +1 _____ d) 1 less than +3 _____



Numbers to Thousandths and Beyond



Try These

1. Use the place-value chart to show each number.

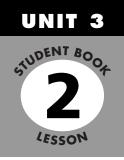
	Tens	Ones	Tenths	Hundredths	Thousandths	Ten- Thousandths	Hundred- Thousandths	Millionths
a)			•					
b)			•					
c)								
d)								

2. Write 0.003 21 in words.

1. Write each number in expanded form.		
	a)	1.3062
	b)	32.459 62
	c)	0.000 72
2.	Wr	ite each number in standard form.
	a)	2 and 32 ten-thousandths
	b)	17 millionths
	c)	4 hundred-thousandths
3.	Wr	ite a number with a 7 in:
	a)	the hundred-thousandths position
	b)	the millionths position
	c)	the thousandths position
4.	Wr	ite each number in words.
	a)	0.562 37
	b)	3.146 626

Stretch Your Thinking

Use the digits 0, 2, 3, 5, and 6. Make a number that is greater than 1 but less than 4. Find as many numbers as you can.



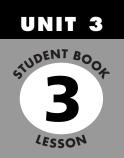
Estimating Products and Quotients

_		At Ho
	Quick Review	At school
	 Here are 2 strategies you can use Front-end estimation Write 5.81 as 5. Multiply: 5 × 7 = 35 	use to estimate 5.81×7 . • Decimal benchmarks Since 5.81 is closer to 6 than to 5, write 5.81 as 6. Multiply: $6 \times 7 = 42$
	This is an underestimate because 5 is less than 5.81.	This is an overestimate because 6 is greater than 5.81.
	 Here are 2 strategies you can use Front-end estimation Write 284.76 as 200. Divide: 200 ÷ 5 = 40 	 ise to estimate 284.76 ÷ 5. Compatible numbers Since 284.76 is close to 300, divide: 300 ÷ 5 = 60
	This is an underestimate because 200 is less than 284.76	This is an overestimate because 300 5. is greater than 284.76.
Т	ry These	
1.	Estimate each product. Show your	work.
	a) 5.23 × 7 b) 25.783 × 4
	c) 9.96×4 d) 6.7 × 7
2.	Estimate each quotient. Show your	work.
	a) 15.9 ÷ 8 b) 18.12 ÷ 2
	c) 42.035 ÷ 6 d) 159.4 ÷ 8
3.	Estimate the area of a 3.68-cm-by-8	8-cm rectangle
4.	Estimate the side length of a squar	e with perimeter:
	a) 24.8 m b) 29.0 m

1.	Estimate each prod	uct or quotie	ent.			
	a) 5.76 × 5	b)	29.945 × 3	c) 16.04 ×	9
	d) 15.4 ÷ 3	e)	31.95 ÷ 8	- f,) 158.02	÷ 2
2.	Tell if each estimate	in question	1 is an overestin	- mate or an	underesti	mate.
	a)	b)		_ c) _		
	d)	e)		f)		
3.	A jogger's heart pu Estimate the volum	•		•		
4.	Calvin sponsored N Magda ran 9 km. Ak	-	•			
5.	Six friends equally shared the cost of a \$23.59 pizza. About how much did each person pay?					
Estimate the combined mass of:					Coin Penny	Mass (g) 2.35
	a) 8 pennies	b	9 nickels		Nickel	3.95
	c) 7 dimes				Dime	1.75
S	tretch Your Thinki	ng				
Est	imate the perimeter	of each regu	ılar polygon.			
a)	6.37 m	b)	4.587 cm	c)	7.8 m	

. . . .

. . .



Multiplying Decimals by a Whole Number

At /

You can use what you know about multiplying whole numbers to multiply a decimal by a whole number.

Multiply: 2.936 $ imes$ 4					
 First estimate. 	 First estimate. 				
Since 2.936 is closer to 3 than to 2, write 2.93	6 as 3.				
Multiply: $3 \times 4 = 12$					
So, 2.936 $ imes$ 4 is about 12.					
 Record the numbers without the 	2936				
decimal point.	× 4				
Multiply as you would with	24				
whole numbers.	120				
 Use the estimate to place the 	3600				
decimal point in the product.	8000				
11.744 is close to 12, so	11.744				
2.936 × 4 is 11.744.					

Try These

Multiply.

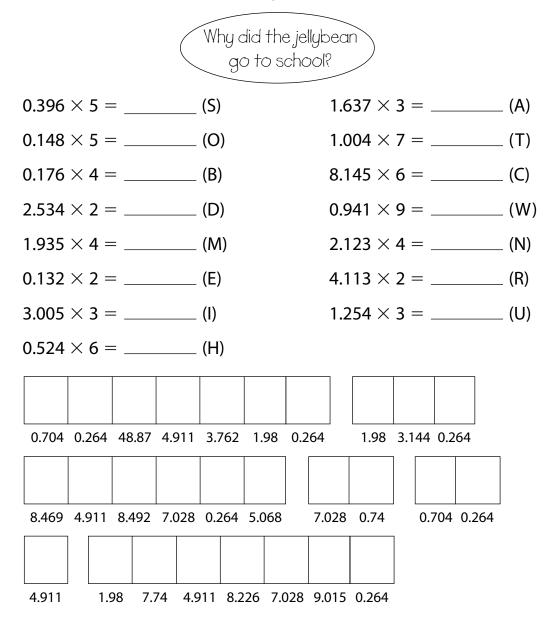
1. a) 5.18	b) 1.734	c) 0.143	d) 9.431
\times 5	× 8	× 4	× 2

1. Use paper and pencil to find each product.

Record the products on the lines.

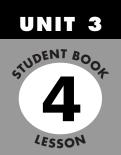
Then use the letters next to the products to solve this riddle.

.



Stretch Your Thinking

What whole number would you multiply 6.374 by to get the product 25.496? _____



Multiplying a Decimal Less than 1 by a Whole Number

Quick Revie	e w	At Home
 the product is less the product	e the decimal point: o 0.03, or 3 hundredths. ultiplied by 7 is 21 hundredtl are close to 20 hundredths, or al point so the product is clos	295 $\times 7$ 35 630 1400 2065 $r 2 tenths.$
Try These		
I. Multiply.		
	b) 0.25 × 3 =	$() 012 \times 5 -$
a) $0.7 \times 5 = $		C $ 0.12 \times 3 = $
	ld whole numbers. Estimate t	

3. Multiply.

a) 0.7 × 4	b) 0.35 × 6
0.07 × 4	0.035 × 6
0.007 × 4	0.0035 × 6

Play this game with a partner.

You will need 2 colours of counters, paper, and pencils.

 Take turns to choose one number from each column in the Number Box.

.

 Multiply the numbers. Cover the product on the game board with a counter.

Number Box				
2	0.032			
3	0.148			
4	0.675			
5	0.009			
6	0.253			

.

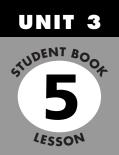
The first player to cover 5 products in a row, column, or diagonal wins.

0.192	0.506	1.012	0.027	0.128
0.592	2.025	0.296	2.7	0.036
3.375	0.064	4.05	0.444	1.35
0.16	0.74	0.018	0.759	0.045
0.888	1.265	0.054	0.096	1.518

Stretch Your Thinking

The product of a single-digit whole number and a decimal less than 1 is 0.24. Find the factors.

Give as many answers as you can.



Dividing Decimals by a Whole Number

. . .

Quick Review				At Scho
Here is one way to divide a decimal by a whole number.				
Divide: 7.938 ÷ 2	3	9	6	9
 Record the numbers without the decimal point. 	2)7	9	3	8
Divide as you would with whole numbers.	- 6			
 Estimate to place the decimal point. 	1	9		
7.938 is close to 8.	- 1	8		
8 ÷ 2 is 4.		1	2	
The answer must be a little less than 4.			-	
So, 7.938 ÷ 2 = 3.969	_	1	2	
Check by multiplying:			1	8
$3.969 \times 2 = 7.938$		_	1	8
So, the answer is correct.				0

Try These

- **1.** Divide.
 - **a)** 0.924 ÷ 3 **b)** 5.138 ÷ 2 **c)** 3.045 ÷ 5 **d)** 7.896 ÷ 4

Practice
1. Divide.
a) 5.335 ÷ 5
b) 6.148 ÷ 4
c) 0.315 ÷ 7
d) 4.738 ÷ 2

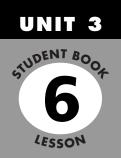
- **2.** Multiply to check each answer in question 1.
- **3.** Renee paid \$12.96 for 6 bags of chips. How much did each bag cost? _____
- **4.** Asmaa paid \$9.96 for 3 pairs of socks.

Jagdeep paid \$14.75 for 5 pairs of socks.

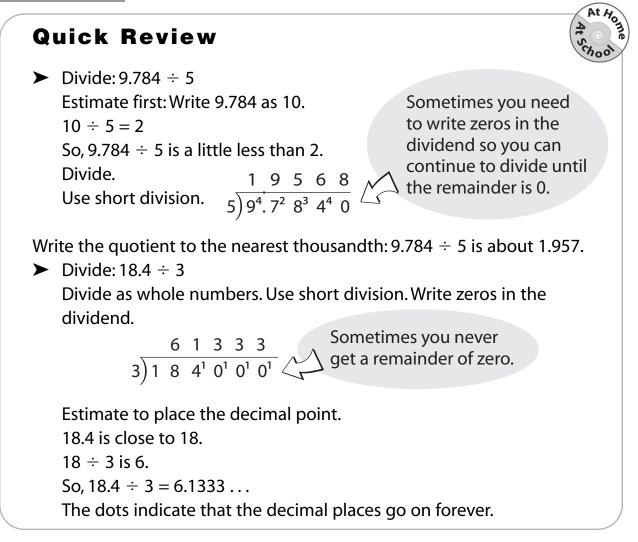
Which person got the better deal? Explain.

Stretch Your Thinking

What whole number would you divide 2.049 by to get the quotient 0.683? _____

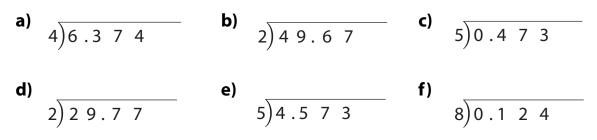


Dividing Decimals



Try These

1. Divide until the remainder is zero.



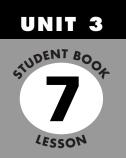
1. Divide until the remainder is zero.

	a) 6)4.275	b) 8) 4 5	c) 5) 2 3 4
	d) $2) 0.0 \ 0 \ 7$	e) 2) 0. 5	f) 4) 2 7
2.	Divide. a) 3)7.37	b) 9)8.4	c) 3)2.1 4

- **3.** Four students buy a box of popsicles for \$4.29 and a bag of pretzels for \$3.97. How much should each person contribute to the total cost?
- A. Nataliya jogged 1.367 km in 6 min.About how far did she jog each minute?Give your answer in as many different units as you can.
- **5.** Twelve friends shared 8 small pizzas equally. How many pizzas did each person get?

Stretch Your Thinking

Write a story problem you can solve by dividing 11 by 7.



Dividing a Decimal Less than 1 by a Whole Number

Quick Review	A Star
Divide: 0.086 ÷ 5	
 Estimate. 0.086 is close to 0.085. 0.085 is 85 thousandths. Eighty-five thousandths divided by 5 is 17 thousandths. So, 0.086 ÷ 5 is about 0.017. 	► Calculate. $ \begin{array}{r} 0 & 0 & 1 & 7 & 2 \\ 5 & 0 & 0 & 8 & 6 & 0 \\ - & 5 \\ & 3 & 6 \\ - & 3 & 5 \\ & 1 & 0 \\ - & 1 & 0 \\ & 0 \\ \end{array} $
Since 0.0172 is close to the estim	So, 0.086 \div 5 = 0.0172 ate, 0.017, the answer is reasonable.

Try These	•	•	•	•	•	•	•	•	•	•	•	•	•	•	•	•	•	•	•	•	•	•	•	•	•	•	•	•	•	•	•	•

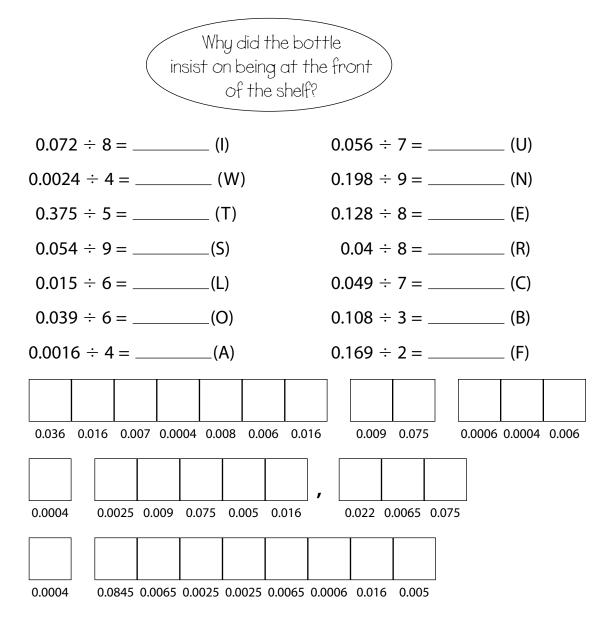
1. Divide.

a)	b)	c)	d)
2)0.0 3 7 0	4)0.36	5)0.00740	3)0.3 6 9

1. Use paper and pencil to find each quotient.

Record the quotients on the lines.

Then use the letters next to the quotients to solve this riddle.

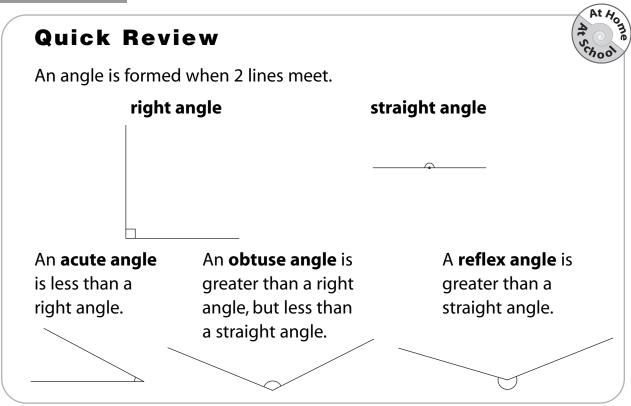


Stretch Your Thinking

What whole number would you divide 0.0764 by to get the quotient 0.01528? _____

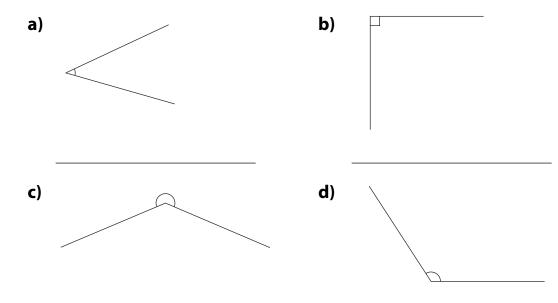


Naming Angles

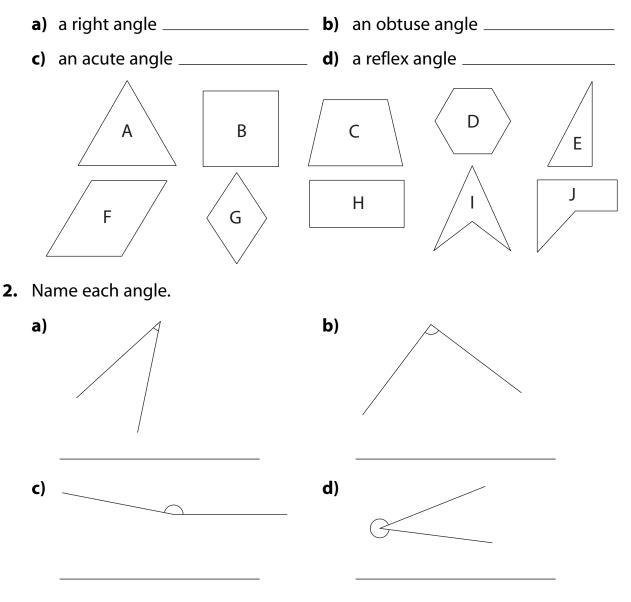


Try These

1. Name each angle as a right, acute, obtuse, straight, or reflex angle.



1. List the shapes with:

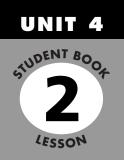


Stretch Your Thinking

Think about the angles formed by the hour hand and the minute hand on a clock. Write a time when the angle is:

- a) an acute angle _____
- c) a right angle _____
- **b)** an obtuse angle _____

d) a reflex angle _____



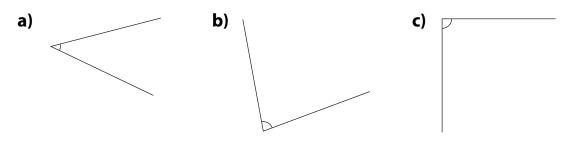
Exploring Angles

62 **Quick Review** 53 7 > A protractor measures angles. The protractor you made 44 00 baseline looks like this: 71 3⁵ It is divided into 8 equal units. 6 2 The units are labelled from 0 to 7 3 clockwise and counterclockwise. 4 2 To measure an angle, count how 5 many units fit the angle. This angle is about 2 units. 0 6

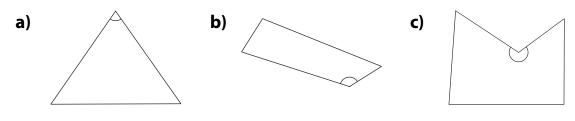
Try These

Use an 8-unit protractor.

1. Use your protractor to measure each angle.

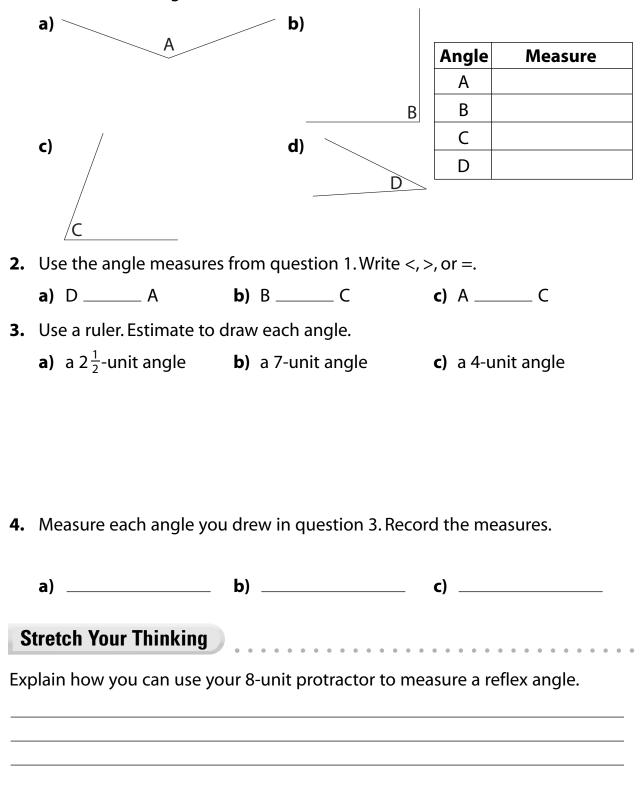


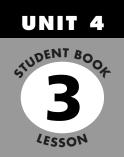
2. Use your protractor to measure the marked angle in each polygon below.



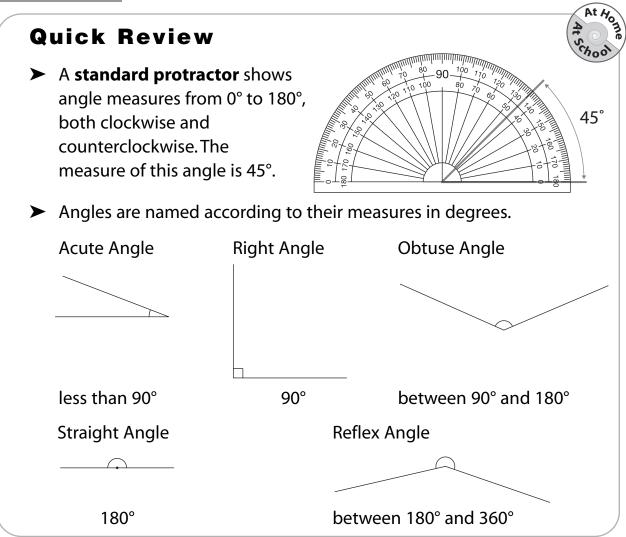
Use an 8-unit protractor.

1. Measure each angle. Record the measurements in the chart.



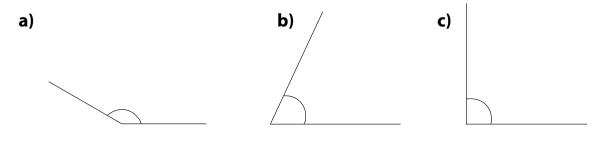


Measuring Angles



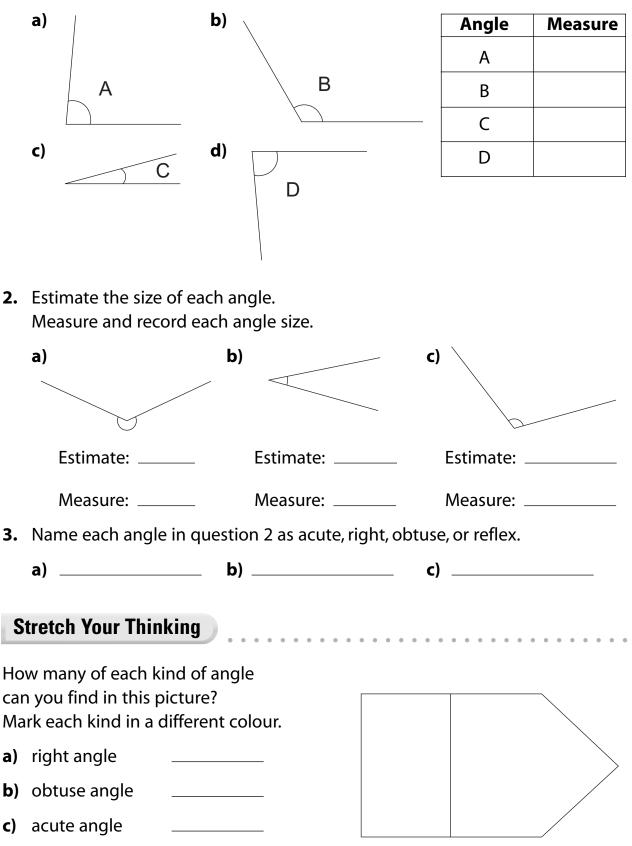
Try These

1. Use a protractor to measure each angle. Record the measurements.



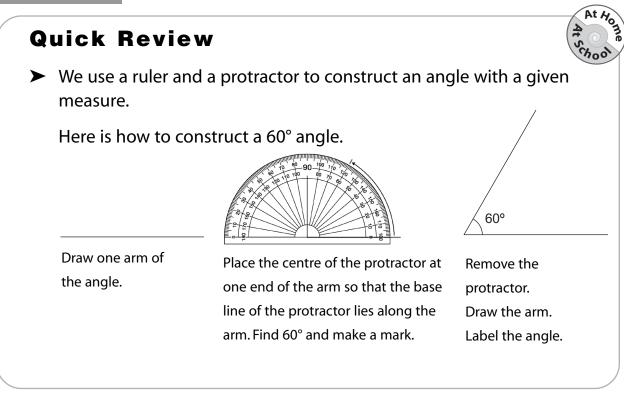
1. Measure each angle. Record the measurements in the chart.

.





Drawing Angles



Try These

- Use a ruler and protractor.
 Draw an obtuse angle with each measure.
 - **a)** 135° **b)** 100° **c)** 167°

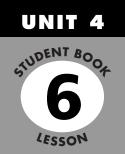
- 2. Use only a ruler. Estimate to draw each angle.
 - **a)** 75° **b)** 145° **c)** 50°

- Use a ruler and protractor.
 Draw an acute angle with each measure.
 - a) 55° b) 20° c) 38°

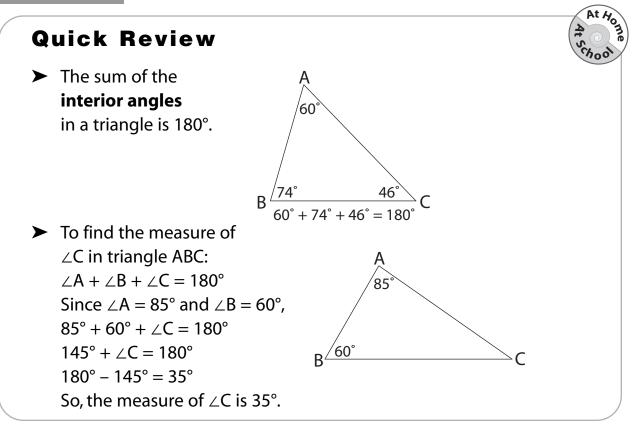
- 2. Use only a ruler. Estimate to draw each angle.
 - **a)** 90° **b)** 80° **c)** 150°

Stretch Your Thinking

Without using a protractor, draw an angle that is close to 45°. Explain how you did it.

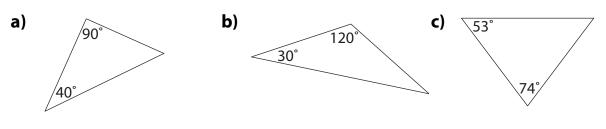


Investigating Angles in a Triangle



Try These

1. Determine the measure of the third angle without measuring.

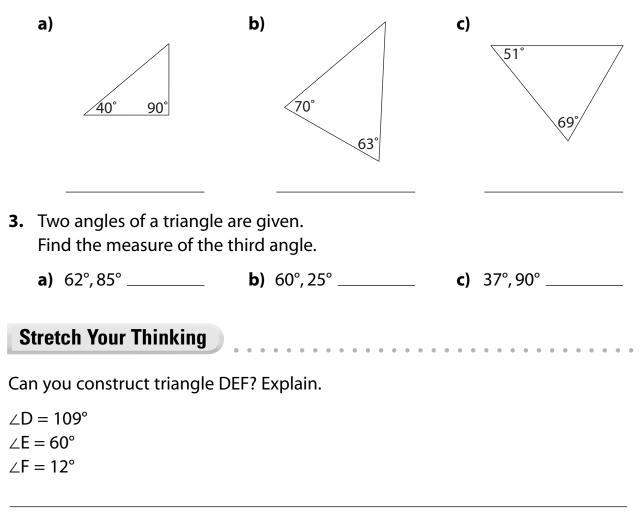


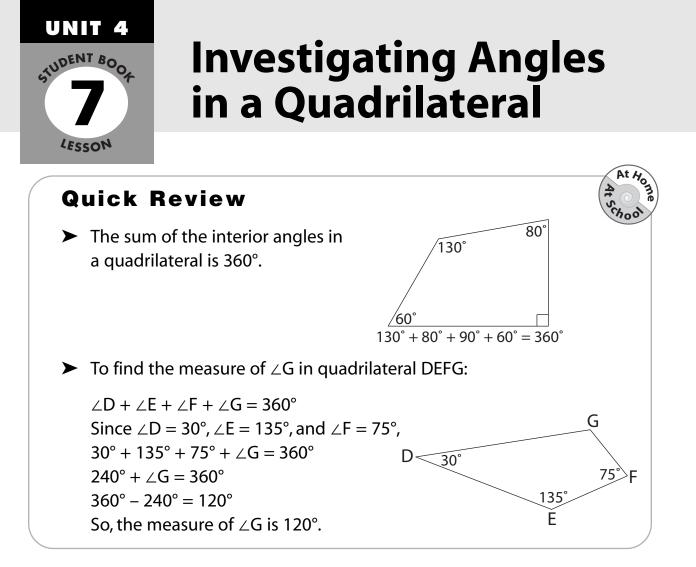
- 2. Two angles of a triangle are given. Find the measure of the third angle. Show your work.
 - **a)** 70°, 60° ____
 - **b)** 25°, 90° _____
 - **c)** 110°, 40° _____

1. Determine if a triangle can be drawn with the angle measures given. If a triangle can be drawn, draw and label it.

a)	35°, 65°, 80°	b) 55°, 50)°, 50° c)	45°, 45°, 90°	d) 95°, 45°, 50°
----	---------------	-------------------	-------------------	---------------	-------------------------

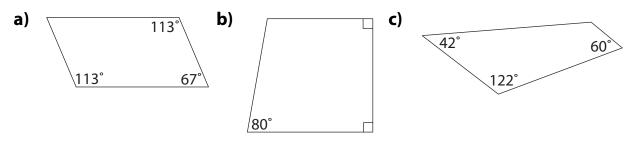
2. Determine the measure of the third angle without measuring.





Try These

1. Determine the measure of the fourth angle without measuring.



- **2.** Three angles of a quadrilateral are given. Find the measure of the fourth angle.
 - a) 25°, 70°, 110°
 b) 42°, 38°, 100°
 c) 90°, 90°, 41°
 d) 115°, 95°, 63°
 e) 107°, 36°, 49°
 f) 116°, 72°, 49°

- 1. Determine if a quadrilateral can be drawn with the angle measures given. If a quadrilateral can be drawn, draw and label it.
 - **a)** 90°, 75°, 60°, 135° **b)** 50°, 45°, 70°, 120° **c)** 125°, 70°, 85°, 80°

2. Find the measure of the fourth angle in each quadrilateral.

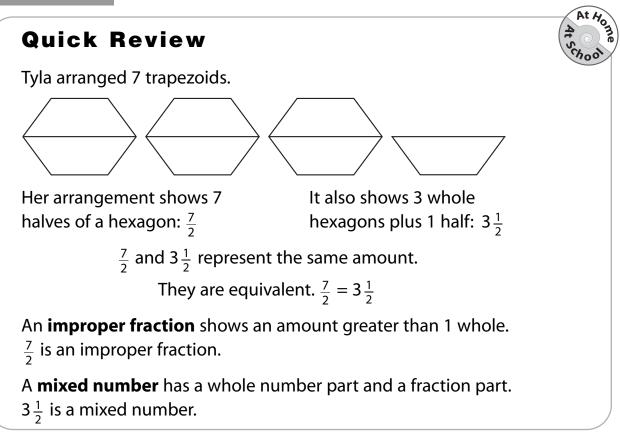
Quadrilateral	∠J	∠K	∠L	∠M
A	149 [°]	80°	26°	
В	120°	75°	97°	
С	76 [°]	75 [°]	84 [°]	
D	150 [°]	100 [°]	70 [°]	
E	37°	83°	151°	

Stretch Your Thinking

Is it possible to make a quadrilateral with 3 obtuse angles and 1 right angle? Explain.

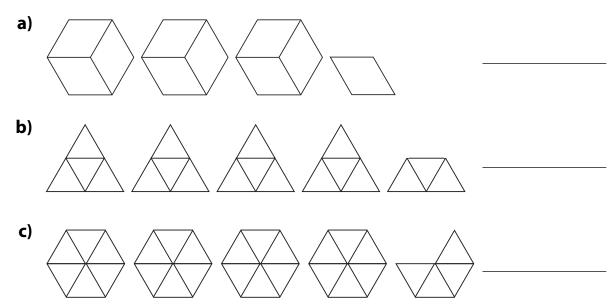


Mixed Numbers

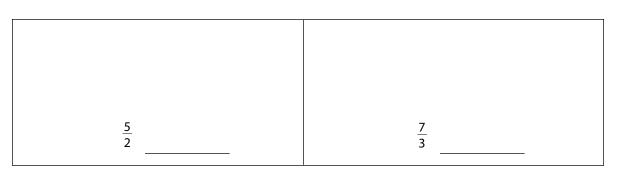


Try These


1. Write an improper fraction and a mixed number for each picture.



 Draw pictures to show each improper fraction. Write the mixed number.



2. Draw pictures to show each mixed number. Write the improper fraction.



.

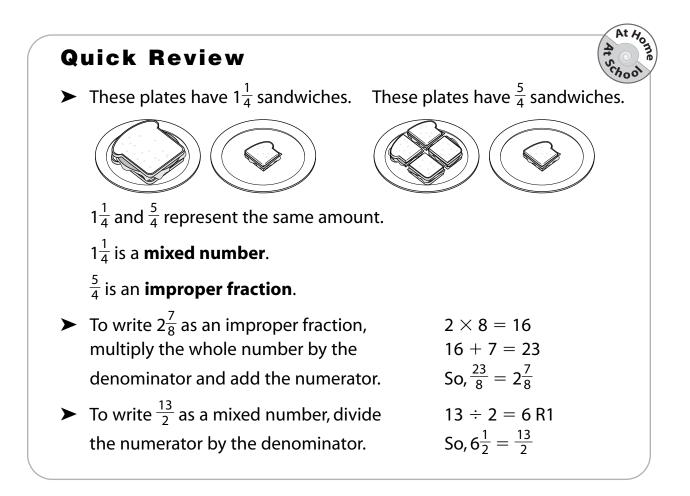
3. Sofia took piano lessons for 18 months. How many years is that? Show your work.

Stretch Your Thinking

Henry drank 4 glasses of juice. Ethan drank $\frac{9}{2}$ glasses of juice. Who drank more juice? Explain how you know.



Converting between Mixed Numbers and Improper Fractions



Try These

1. Write each mixed number as an improper fraction.

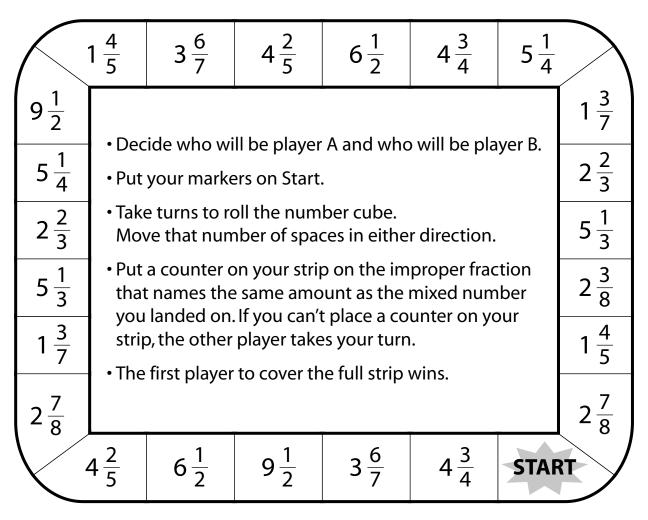
a)
$$3\frac{7}{9} =$$
 b) $4\frac{3}{4} =$ **c)** $7\frac{6}{11} =$ **d)** $1\frac{19}{20} =$

2. Write each improper fraction as a mixed number.

a)
$$\frac{8}{5} =$$
____ **b**) $\frac{39}{7} =$ ____ **c**) $\frac{48}{9} =$ ____ **d**) $\frac{16}{3} =$ ____

Play this game with a partner.

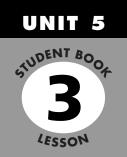
You will need 1 number cube, 2 game markers, and 24 small counters.



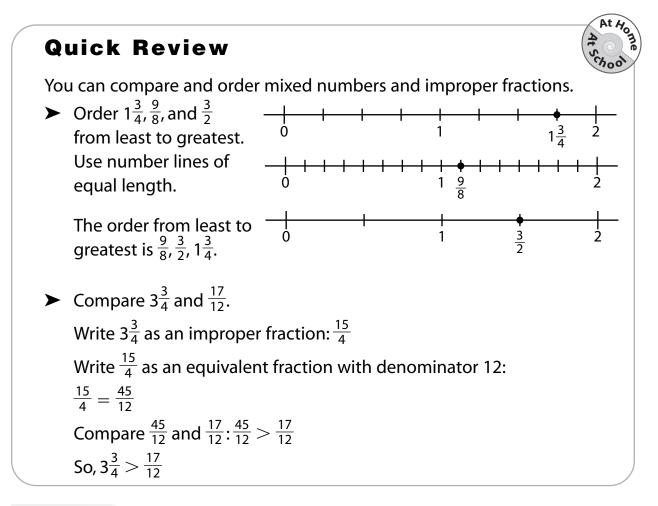
Player A	<u>22</u>	<u>8</u>	<u>13</u>	<u>16</u>	<u>9</u>	<u>19</u>	<u>19</u>	<u>27</u>	<u>19</u>	<u>21</u>	<u>23</u>	<u>10</u>
	5	3	2	3	5	4	2	7	8	4	8	7
Player B	<u>22</u>	<u>8</u>	<u>13</u>	<u>16</u>	<u>9</u>	<u>19</u>	<u>19</u>	<u>27</u>	<u>19</u>	<u>21</u>	<u>23</u>	<u>10</u>
	5	3	2	3	5	4	2	7	8	4	8	7

Stretch Your Thinking

Sadie says she has $\frac{7}{4}$ dollars. How much money does she have? Explain.

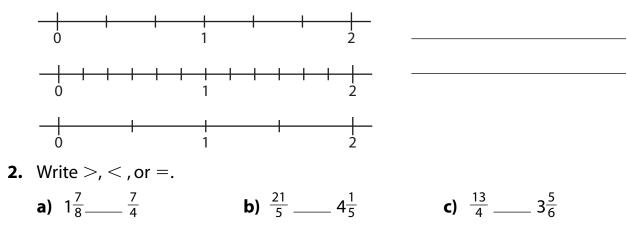


Comparing Mixed Numbers and Improper Fractions

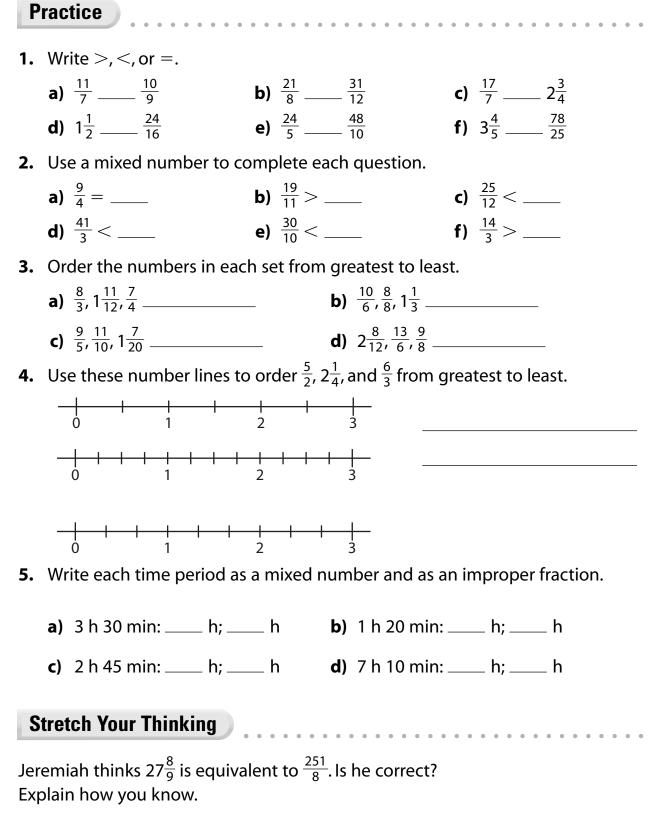


Try These

1. Use these number lines to order $\frac{5}{3}$, $1\frac{1}{6}$, and $\frac{3}{2}$ from least to greatest.

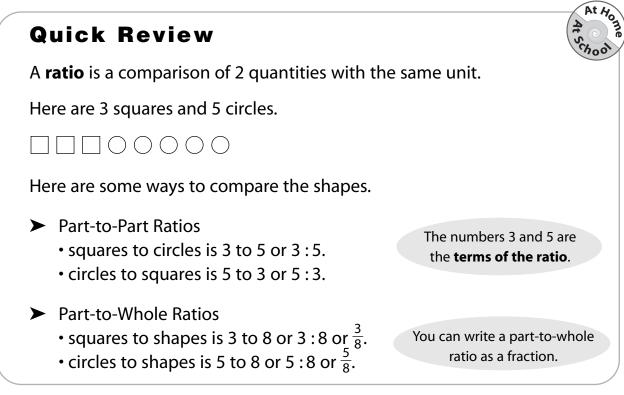


.





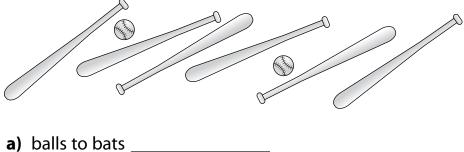
Exploring Ratios



.

Try These

1. Write each ratio in as many ways as you can.



- **a**) Dalis to Dats _____
- **b)** bats to balls _____
- c) balls to all toys _____
- d) bats to all toys _____

- 1. Use the numbers in the box to write each ratio.
 - a) odd numbers to even numbers _____
 - **b)** numbers less than 20 to all numbers _____
 - c) multiples of 5 to multiples of 7 _____
 - d) prime numbers to composite numbers _____
- 2. Write a word that has each ratio of vowels to consonants.
 - a) 2:5 _____ b) 1:4 ____ c) 4:6 ____
- 3. What is being compared in each ratio? a) 1 to 2b) 2:6c) 2:3d) $\frac{1}{6}$ e) $\frac{3}{6}$

25

17

24

16

30

45

13

49

7

38

3

14

4. Draw some acorns and some oak leaves. Write as many ratios as you can for your drawing.

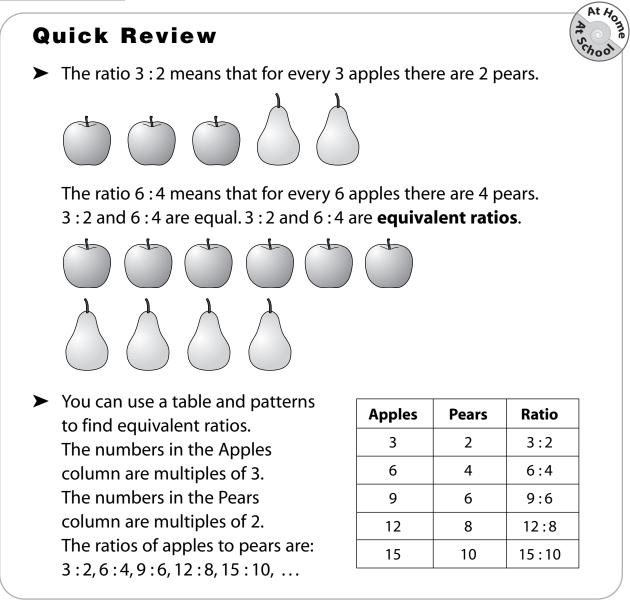
_____ ___ ____

Stretch Your Thinking

Ask 5 people to name the sport they enjoy watching the most. Write as many ratios as you can to compare the responses. Tell what each ratio compares.



Equivalent Ratios



Try These

1. Write 2 equivalent ratios for each ratio.



1. Play this game with a partner.

You will need 2 sheets of paper and a clock or watch with a second hand.

- Player A chooses a ratio and writes as many equivalent ratios as she can, as Player B times 30 s.
- Both players check Player A's ratios.
 Player A gets 1 point for each correct ratio.
- Players switch roles and play again, using a different ratio.
- ► The player with the most points after 5 rounds wins.
- **2.** Write an equivalent ratio with 30 as one of the terms.

a) 15:7	b) 8:5	c) 2:6	d) 3:14
e) 11:5	f) 3:2	g) 4:10	h) 18:15

- **3.** List all the ratios that are equivalent to 4 : 7 and have a first term that is less than 25. _____
- Jillian is planting 4 roses for every 3 daisies in her garden.
 Complete the table to show how many daisies Jillian needs for 8, 12, and 16 roses.
 Write each ratio.

Roses	Daisies	Ratio
4	3	

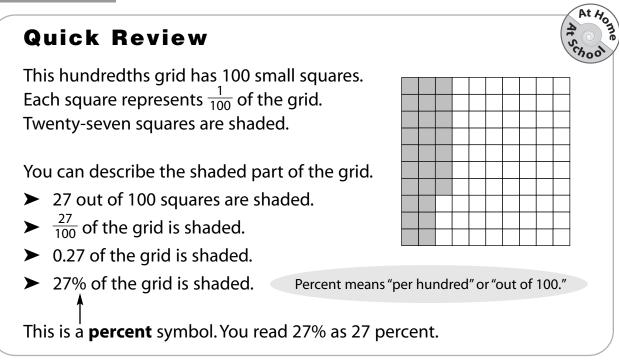
Stretch Your Thinking

Mr. Tanaka has 56 students in his choir. The ratio of boys to girls is 3 : 4. How many boys and how many girls are in Mr. Tanaka's choir? Explain.

Ratios							
3:7	7:4						
2:5	2:9						
6:3	12:11						
4:3	10:15						
8:6	3:8						

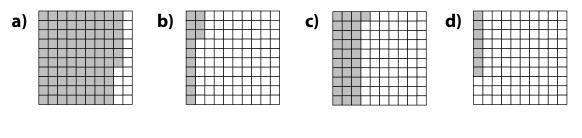


Exploring Percents



Try These

1. Write a fraction with hundredths, a decimal, and a percent to describe the shaded part of each grid.



- **2.** Write a fraction with hundredths, a decimal, and a percent to describe the unshaded part of each grid in question 1.
 - a) _____ b) _____ c) ____ d) ____

- 1. Colour each hundredths grid to show the percent.
- **b)** 75% **a)** 42% **c)** 6% 2. a) Use the hundredths grid. Colour 35% blue, 7% red, 40% green, and the rest orange. **b**) Write a fraction and a decimal to describe each colour. blue ______ red _____ green ______ orange _____ c) What percent is orange? _____ **3.** Write as a percent and as a decimal. **a**) $\frac{43}{100}$ _____ **b**) $\frac{16}{100}$ _____ **c)** $\frac{100}{100}$ _____ d) $\frac{3}{100}$ _____ e) $\frac{82}{100}$ _____ f) $\frac{11}{100}$ _____ 4. Write as a fraction and as a decimal. a) 19% _____ b) 1% _____ c) 93% _____ **d)** 7% **f)** 47% **e)** 100%

Stretch Your Thinking

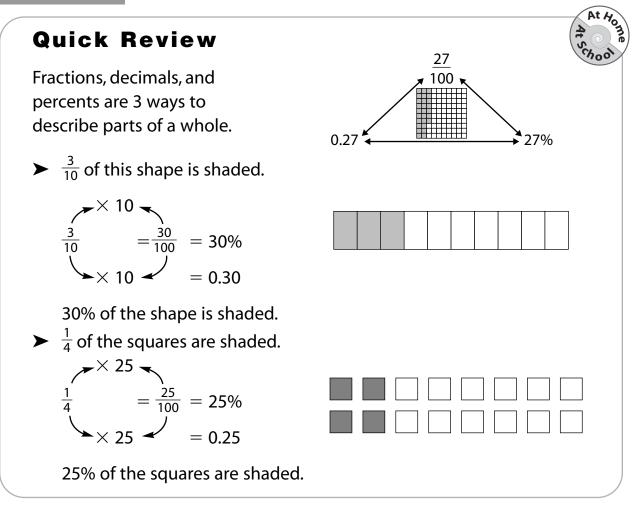
Draw a rectangle and an oval around groups of Xs so that all of the following statements are true.

- 64% of the Xs are not inside either figure.
- 8% of the Xs are inside both figures.
- 20% of the Xs are inside the rectangle only.
- 8% of the Xs are inside the oval only.

 X
 X
 X
 X
 X
 X
 X
 X
 X
 X
 X
 X
 X
 X
 X
 X
 X
 X
 X
 X
 X
 X
 X
 X
 X
 X
 X
 X
 X
 X
 X
 X
 X
 X
 X
 X
 X
 X
 X
 X
 X
 X
 X
 X
 X
 X
 X
 X
 X
 X
 X
 X
 X
 X
 X
 X
 X
 X
 X
 X
 X
 X
 X
 X
 X
 X
 X
 X
 X
 X
 X
 X
 X
 X
 X
 X
 X
 X
 X
 X
 X
 X
 X
 X
 X
 X
 X
 X
 X
 X
 X
 X
 X
 X
 X
 X
 X
 X
 X
 X
 X
 X
 X
 X
 X
 X
 X
 X
 X
 X
 X
 X
 X
 X
 X
 X
 X
 X
 X

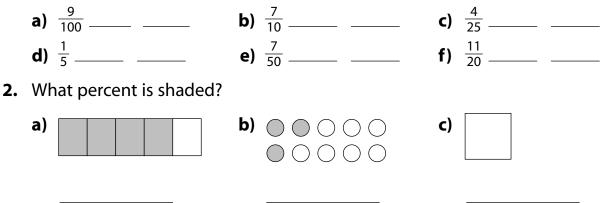


Relating Fractions, Decimals, and Percents



Try These

1. Write each fraction as a percent and as a decimal.



- a) Use the hundredths grid to make a design. Follow these rules:
 - You can use only red, black, green, and blue.
 - You must colour at least ⁷/₁₀ of the squares.
 - ► You must use:
 - red for at least 6% of the squares.
 - black for at least 5% of the squares.
 - green and blue together for at least 0.4 of the squares.
 - **b)** Complete the chart to describe the colours in your design.


Colour	Red	Black	Green	Blue	No Colour
Number of Squares					
Fraction					
Decimal					
Percent of Grid					

- **c)** What is the greatest percent of blank squares you could have in your design? Explain.
- d) What is the sum of your decimals? _____ Percents? _____

What do you think the sum of your fractions would be?

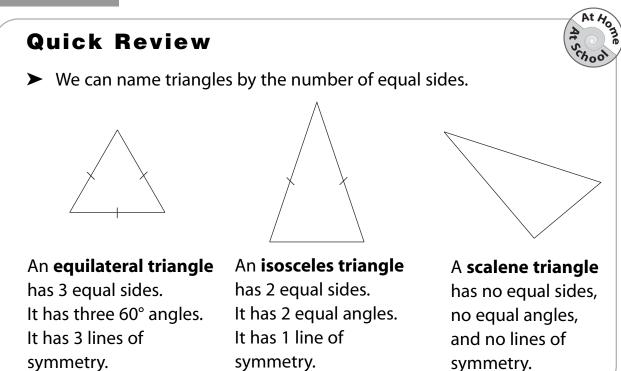
Stretch Your Thinking

What percent of Canada's 10 provinces begin with a vowel? With a consonant? Explain.



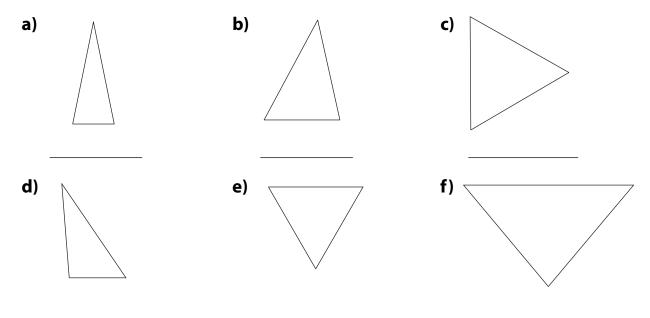


Exploring Triangles

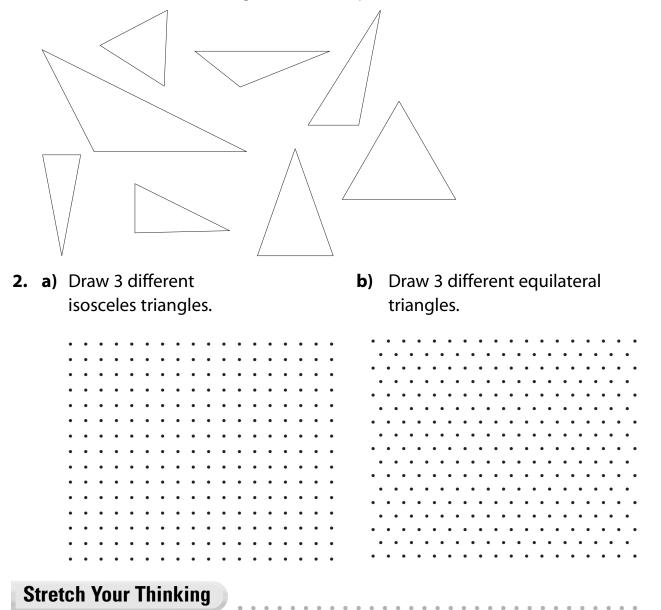


Try These

1. Name each triangle as equilateral, isosceles, or scalene.



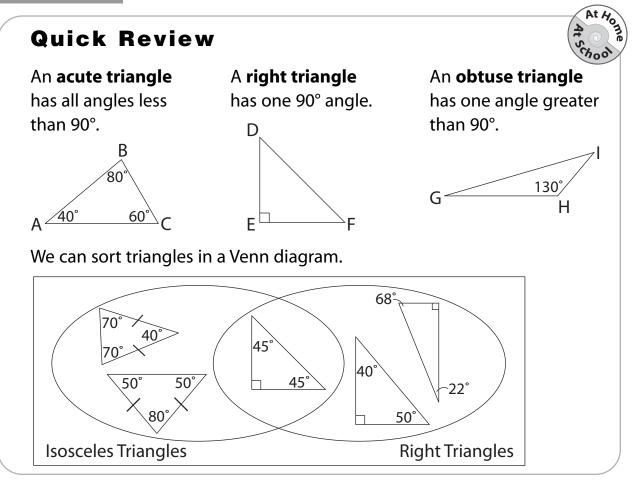
Write an S inside the triangles that are scalene.
 Write an I inside the triangles that are isosceles.
 Write an E inside the triangles that are equilateral.



Explain why it is not possible to make an equilateral triangle on a geoboard.

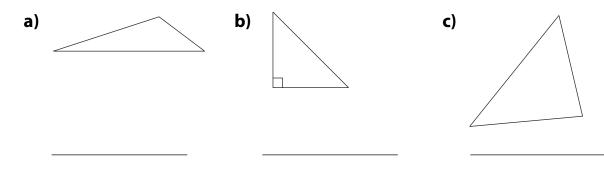


Naming and Sorting Triangles by Angles



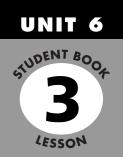
Try These

1. Name each triangle as an acute, a right, or an obtuse triangle.

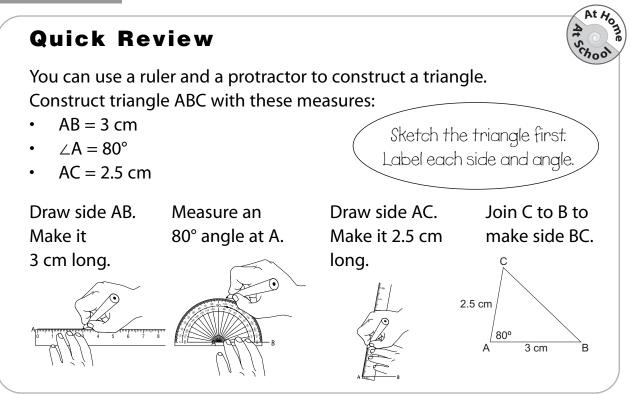


2. Which triangle in question 1 is isosceles? How do you know?

- 1. Play this game with a partner. You will need pencils and an open paper clip to use as a pointer. Obtuse Player A spins the pointer and draws Acute Right whichever triangle the pointer lands on. > Player B takes a turn. Player B's triangle can touch, but not overlap. Right Obtuse ► Continue taking turns. If you are unable to draw a triangle, you lose your turn. Acute The last person to successfully draw a triangle is the winner. **Stretch Your Thinking** Can you draw each triangle? a) A triangle with an obtuse angle and 2 equal sides. **b**) A triangle with a right angle and no equal sides. c) A triangle with 3 acute angles and 2 of the angles are equal. d) A triangle with 3 right angles.
- e) A triangle with 3 equal sides and 1 obtuse angle.



Drawing Triangles



Try These

 Use a ruler and protractor. Construct triangle EFG. Side EF is 7 cm long. Angle F is 90°. Side FG is 5.3 cm long.

- **2.** What is the measure of:
 - a) angle E? _____ b) angle G? _____
- 3. How long is side EG? _____

- Construct each triangle using a ruler and a protractor. Label each triangle with the measures of all the sides and angles.
 - **a)** Triangle JKL
 - JL = 4 cm
 - $\angle L = 60^{\circ}$
 - JK = 4 cm

- **b)** Triangle XYZ
 - XY = 5.8 cm

.

- $\angle X = 90^{\circ}$
- $\angle Y = 25^{\circ}$

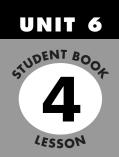
- **c)** Triangle TUV
 - UV = 6.2 cm
 - $\angle T = 70^{\circ}$
 - $\angle U = 45^{\circ}$

- **d)** Triangle PQR
 - $\angle P = 70^{\circ}$
 - PQ = 3.5 cm

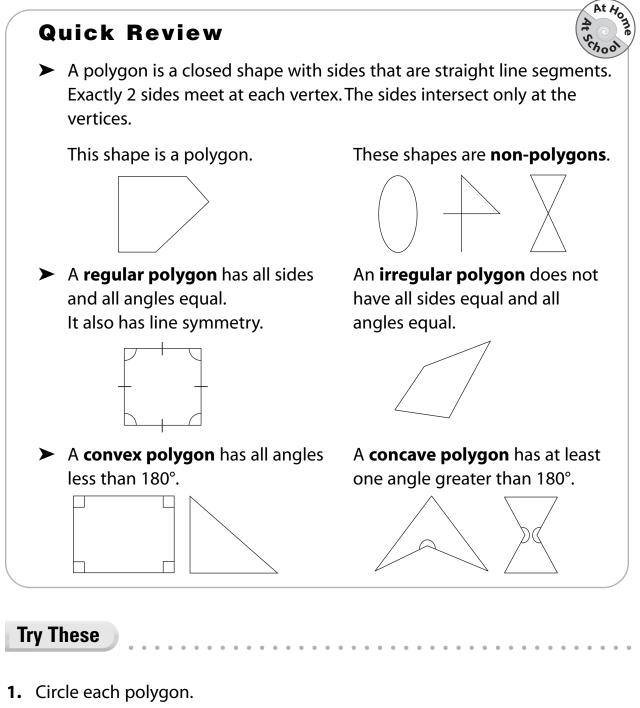
• $\angle Q = 70^{\circ}$

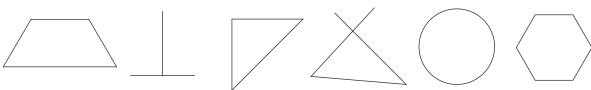
Stretch Your Thinking

Suppose you double the side lengths of a regular triangle. What happens to the measure of the angles? Explain.

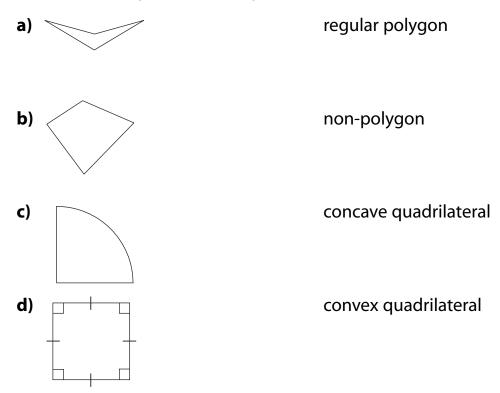


Investigating Polygons





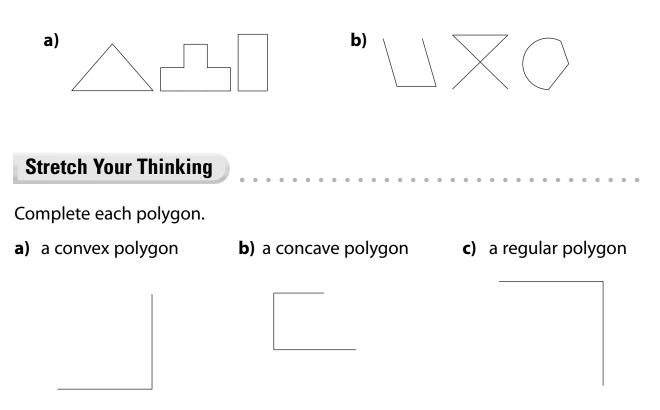
1. Match each shape to its description.



. . . .

.

2. Draw a different shape that belongs in each set.



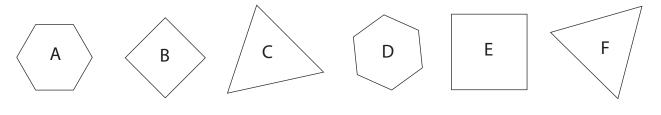


Congruence in Regular Polygons

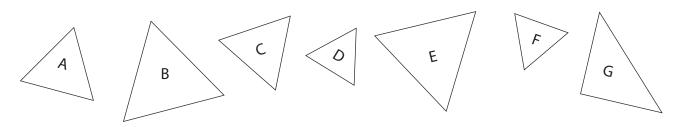
Quick Review Here are 2 ways to show 2 squares are **congruent**. Place one square on top of the other. If they match exactly, they are congruent. Compare the side and angle measures. If all sides are equal and all angles are equal, the squares are congruent. Н $A \xrightarrow{2 \text{ cm}} D \xrightarrow{2 \text{ cm}}$ 2 cm 2 cm E 2 cm G $B \square_{2 \text{ cm}} \square C$ 2 cm 2 cm

Try These

- 1. Triangles LMN and OPQ are congruent. Write the measure of each angle and the length of each side in OPQ. M N P Q
- 2. Which of these polygons are congruent? Explain how you know.




1. Find pairs of congruent triangles. Join each pair with a line.



.

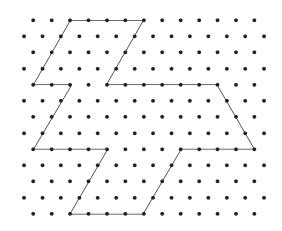
. . .

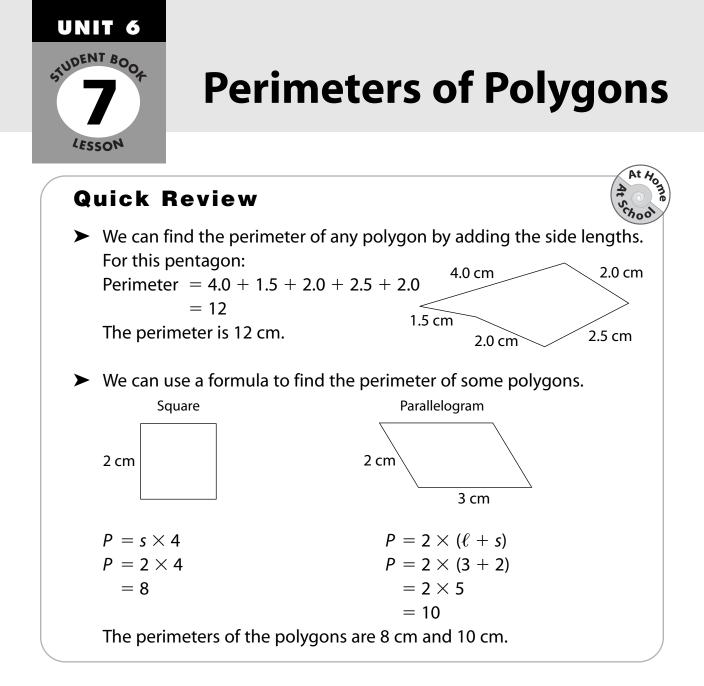
Draw 3 congruent regular triangles.
 Label the angle measures and side lengths of each.



Stretch Your Thinking

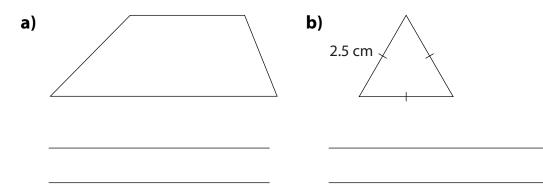
Draw lines to divide this shape into 9 congruent triangles.

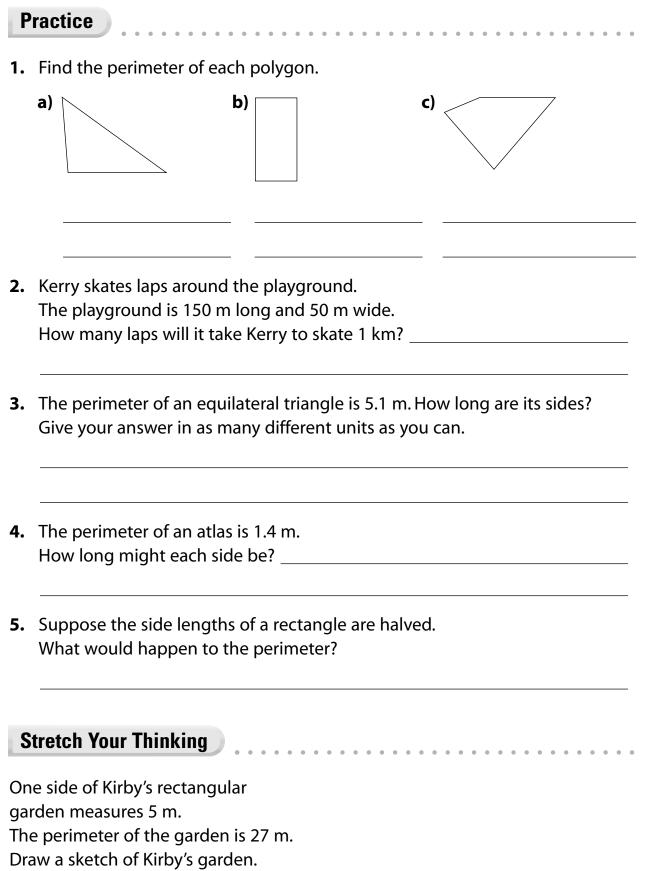


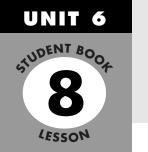


Try These

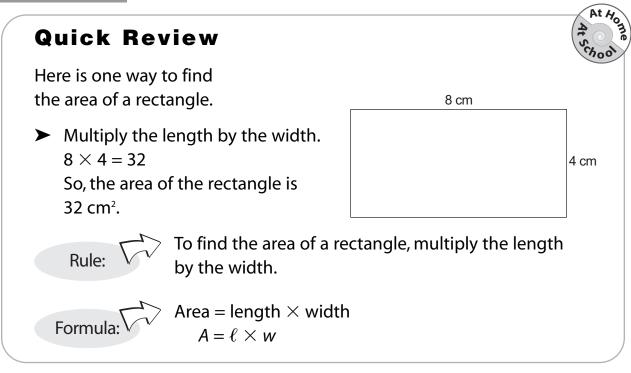
1. Find the perimeter of each polygon.







Area of a Rectangle



Try These

Find the area of each rectangle. Complete the chart.

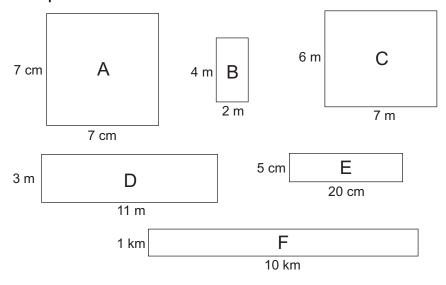
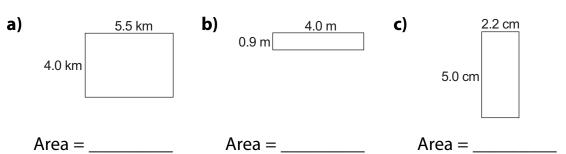


Figure	Area
А	
В	
С	
D	
E	
F	

1. Find the area of each rectangle.



2. Measure the length and width of each object to the nearest unit. Use these dimensions to find the area. Record your work in the chart.

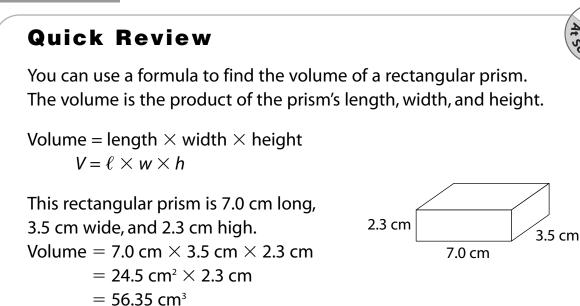
Object	Length	Width	Area
a tabletop			
the classroom floor			
a sheet of paper			
a page from a magazine			

 Draw a rectangle with an area of 12 cm². Label the side lengths.

Stretch Your Thinking Find the area of the shaded part of the rectangle. Show all your work. 4 cm 1 cm 4 cm



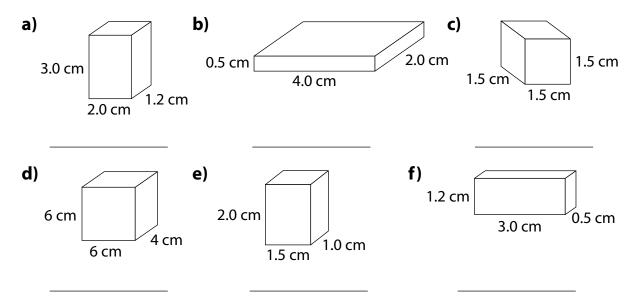
Volume of a Rectangular Prism



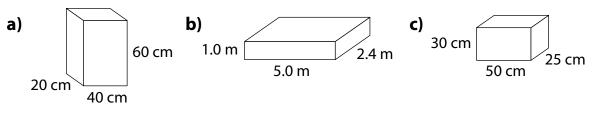
The volume of the prism is 56.35 cm³.

Try These

1. Find the volume of each rectangular prism.



1. Find the volume of each box.



- 2. Work with a partner.
 - a) Find 4 small boxes. Label the boxes A, B, C, and D.
 - **b)** Measure the dimensions of each box. Estimate, then calculate, each volume. Record your results in the table.

Вох	Length	Width	Height	Estimated Volume	Actual Volume
Α					
В					
С					
D					

3. Complete each table.

a)	Length (cm)	Width (cm)	Height (cm)	Volume (cm³)	b)	Length (cm)	Width (cm)	Height (cm)	Volume (cm ³)
	6	9	3			5.3	4.0	7.1	
	8		2	80		6.0	3.2		96
	4	3		48			2.0	1.1	22
		5	5	125		12.0		4.0	120

Stretch Your Thinking

Jocelyn built a rectangular prism with 36 centimetre cubes.

What might be the dimensions of the prism? Give as many answers as you can.



Using a Questionnaire to Gather Data

	Q	uick Review
		re are some guidelines for writing questions for a questionnaire. The question should be understood in the same way by all people.
		Instead of asking: Do you play video games a lot? □ Yes □ No Ask: How many hours a week do you spend playing video games?
	≻	Each person should find an answer he would choose.
		Instead of asking: What's your favourite subject? □ Math □ Science Ask: What's your favourite subject? □ Math □ Science □ Other
	>	The question should be fair . It should not influence a person's answer. If it does, it is a biased question .
		Instead of asking: Do you prefer boring documentaries or hilarious sitcoms? Ask: What kind of TV shows do you prefer? Documentaries Sitcoms Dramas Reality Shows Other
T	ry T	hese
1.	Wr	ite better questions.
		Do you get a lot of sleep on school nights? □ Yes □ No
	b)	What is your favourite reality show? Survivor The Amazing Race
	c)	Do you prefer greasy potatoes or healthy carrots?

Practice **1.** Which question is unbiased? Explain. a) Which beverage do you prefer to drink with lunch? □ Juice □ Water □ Other (please specify) ____ **b)** Do you prefer drinking refreshing juice or plain water with your lunch? 2. Which question would not be understood in the same way by all people? Explain. a) Do you get up early on the weekend? **b)** What time do you get up on the weekend? 3. Suppose you want to know what winter activity your classmates like best. a) Write a question you could ask. **b)** How do you know if your question is a fair question? Stretch Your Thinking

A radio station wants to find out what kind of music they should play. Write a questionnaire the station could use to help them make their decision.



Conducting Experiments to Gather Data

Quick Review

Solomon wanted to answer this question: Is a thumbtack more likely to land pointed end up or pointed end sideways?

To find out, Solomon dropped 10 thumbtacks a total of 10 times. He recorded the results in a tally chart.

Pointed End Up	Pointed End Sideways
++++ ++++ ++++	++++ ++++ ++++
++++ ++++ ++++	++++ ++++ ++++
++++ ++++	

From the data, Solomon concluded that a thumbtack is more likely to land with the pointed end up than with the pointed end sideways.

Try These

- a) Repeat Solomon's experiment. Record your results in the tally chart.
 - b) How do your results compare with Solomon's?

Pointed End Up	Pointed End Sideways

2. Is a penny more likely to come up heads or tails?

Flip a penny 30 times. Record the results in the tally chart.

Heads	Tails

What conclusion can you make?

1. Rudy and Janet experimented with 3 different wind-up cars to answer this question: Which car travels the greatest distance?

.

They wound up each car 4 times and measured how far each went.

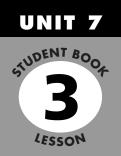
Car	Trial 1	Trial 2	Trial 3	Trial 4
Car #1	4.2 m	5.1 m	4.8 m	5.0 m
Car #2	6.3 m	6.8 m	7.0 m	6.7 m
Car #3	5.9 m	5.7 m	6.4 m	5.9 m

What answer would you give to the question above? Explain.

- **2.** How long does it take a Grade 6 student to multiply 27×49 : less than 30 s, 30-60 s, or more than 60 s?
 - a) Predict the answer to the question above. Explain.
 - **b**) Design an experiment you can use to check your prediction.
 - c) Conduct the experiment. Record the results in a chart.
 - **d)** What conclusions can you make from your data?

Stretch Your Thinking

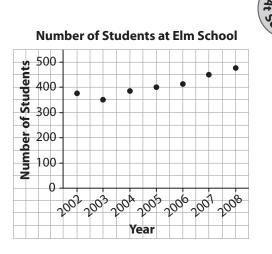
Write a question you would like answered. Which method would you use to collect data to answer your question?




Interpreting Graphs

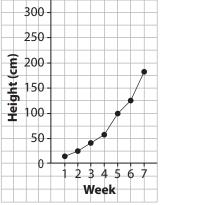
Quick Review

 This graph is a series of points that are not joined.
 It shows **discrete data**.
 There are gaps between values.
 Usually, discrete data represent things that can be counted.



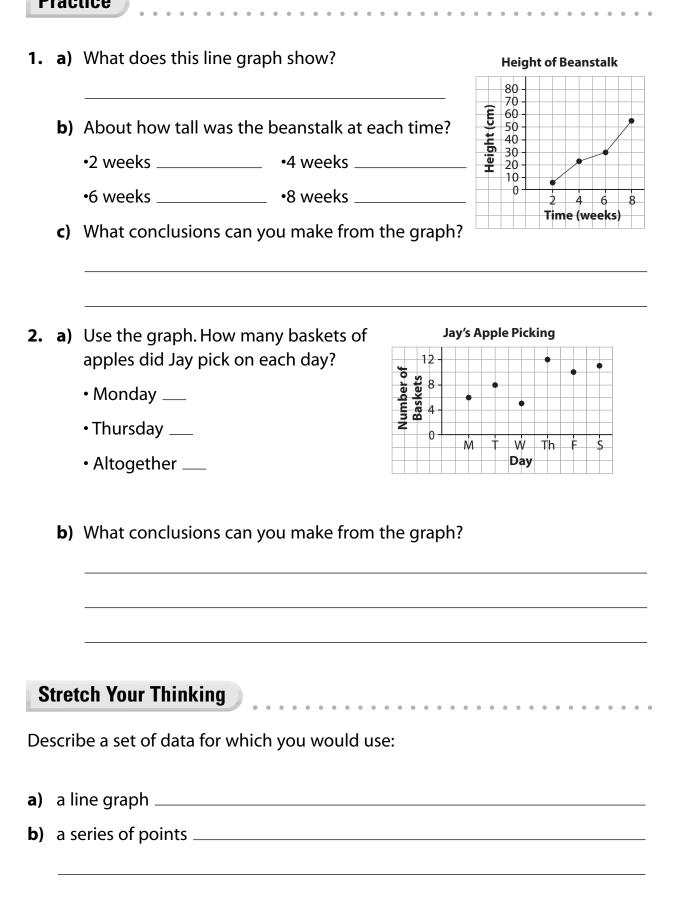
 This graph shows consecutive points joined by line segments. This is called a line graph. It shows continuous data. Continuous data can include any value between data points. Time, money, temperature, and measurements are continuous.





Try These

- 1. Would you use a series of points or a line graph to display each set of data?
 - a) the diameter of a maple tree over 10 years _____
 - **b**) the number of hot dogs sold on Hot Dog Day _____
 - c) the length of a snake as it grows _____
 - d) the population of Richmond, BC, from 2005 to 2008 _____





Drawing Graphs

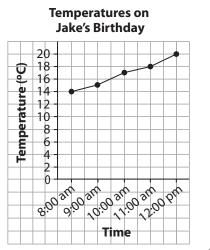
Quick Review

This table shows the changes in temperature from 8:00 am to 12:00 pm on Jake's birthday.

Time	Temperature (°C)
8:00 am	14
9:00 am	15
10:00 am	17
11:00 am	18
12:00 pm	20

To display these data:

- Draw and label 2 axes.
- Choose an appropriate scale for each axis.
- Mark points for the data.
- Both time and temperature are continuous.
 So, join consecutive pairs of points.
- Give the graph a title.

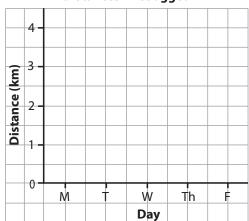


Try These

 Eric jogged every day from Monday to Friday. He recorded the distances in a chart. Display these data in a graph.

Day	Distance (km)
Monday	1.0
Tuesday	1.5
Wednesday	2.0
Thursday	2.5
Friday	3.5

Distances Eric Jogged



1. Sammi measured the mass of her dog on the first of the month for 6 months.

	Month	January	February	March	April	May	June
ſ	Mass (kg)	3	3.5	4	5	5.5	6

- **a)** Draw a graph to display these data.
- b) How did you choose the scale on the vertical axis?

uala.	 						
on							
n.							

- **c)** Did you join the points? Explain.
- d) What do you know from looking at the graph?

Stretch Your Thinking

Would you use a line graph or a series of points to display each set of data? Explain your choices.

- a) The number of lunches sold in the school cafeteria every day for a month
- **b)** The volume of water in a bathtub as it fills

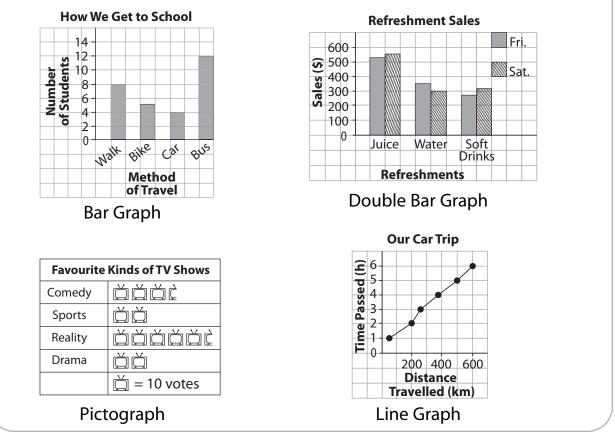


Choosing an Appropriate Graph

At Hom

Quick Review

At Scho When you decide which type of graph to use, choose a graph that best represents the data.




Try These

1. Draw a graph to display these data.

Our	Favourite	Seasons
-----	-----------	---------

our ravourite Seasons								
Season	Number of Girls	Number of Boys						
Spring	6	4						
Summer	9	12						
Fall	6	7						
Winter	5	6						



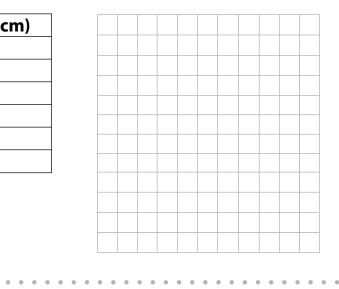
1. Draw a graph to display each set of data.

a) Students Who Wear Glasses

Grade	Number of Students
1	2
2	4
3	8
4	7
5	3
6	9

b) Albert's Height

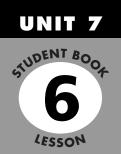
Age (years)	Height (cm)
2	80
3	89
4	94
5	100
6	108
7	114



Stretch Your Thinking

How do you decide which type of graph to use to display data?

. . .



Theoretical Probability

Quick Review

This table shows the possible outcomes when 2 dice are rolled and the numbers are added.

From the table:

- There are 36 possible outcomes.
- 18 outcomes are odd sums.
- 18 outcomes are even sums.

+	1	2	3	4	5	6
1	2	3	4	5	6	7
2	3	4	5	6	7	8
3	4	5	6	7	8	9
4	5	6	7	8	9	10
5	6	7	8	9	10	11
6	7	8	9	10	11	12

We say: The **probability** of getting an odd sum is 18 out of 36. We write the probability of an odd sum as a fraction: $\frac{18}{36}$

This probability is a **theoretical probability**.

Theoretical probability = <u>Number of favourable outcomes</u> Number of possible outcomes

The probability of an odd sum is $\frac{18}{36}$. The probability of an even sum is $\frac{18}{36}$.

Since $\frac{18}{36} = \frac{18}{36}$, the probability of getting an odd sum or an even sum is equally likely.

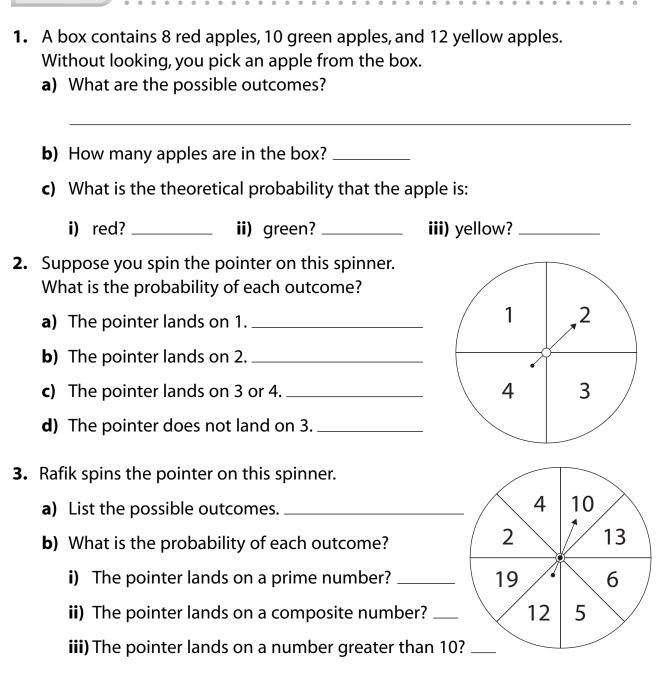
Try These

 A bag contains 10 white marbles and 8 black marbles. A marble is picked at random. What is the probability that a black marble is picked? _____



16 girls and 13 boys put their names in a bag.
 One name is drawn from the bag. What is the probability

that a boys name will be drawn? _____



Stretch Your Thinking

Draw and colour marbles in the bag so that the probability of picking a green marble is greater than the probability of picking a red marble, but less than the probability of picking an orange marble.





Experimental Probability

Quick Review

 Saul spun the pointer on this spinner 10 times. The theoretical probability of landing on the letter A is 5/10, or 1/2. Here are Saul's results.

С

Α

А

B

Α

D

В

Α

Letter	А	В	C	D
Number of Times	6	1	2	1

The **experimental probability** is the likelihood that something occurs based on the results of an experiment.

Experimental probability = Number of times an outcome occurs Number of times the experiment is conducted

The experimental probability of landing on the letter A is $\frac{6}{10}$, or $\frac{3}{5}$. This is different from the theoretical probability.

Saul combined the results from 10 experiments.

Letter	Α	В	С	D
Number of Times	51	19	8	22

The experimental probability of landing on the letter A is $\frac{51}{100}$.

The experimental probability is close to the theoretical probability. The more trials we conduct, the closer the experimental probability may come to the theoretical probability.

Try These

- Look at the table of Saul's individual results. What is the experimental probability of landing on:
 - i) B? _____ ii) C? _____ iii) D? _____ iv) B or C? ____ v) A or D? _____
- Look at the table of Saul's combined results.
 What is the experimental probability of landing on:
 - i) B? _____ ii) C? _____ iii) D? _____ iv) B or D? _____

 Tatiana spins the pointer on this spinner several times. Here are her results.

Δ

В	A
c	В

	U U	
++++ ++++	++++ ++++ ++++	++++

R

- a) How many times did Tatiana spin the pointer?
- **b**) What fraction of the spins were A? _____ B? ____ C? ____

.


C

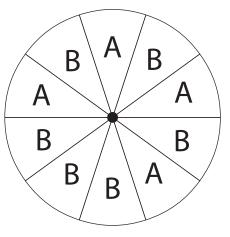
2. A coin is tossed 100 times. Heads showed 43 times and tails showed 57 times.

- a) What are the possible outcomes? _____
- **b)** What is the experimental probability of the tosses showing:
 - i) heads? _____ ii) tails? _____
- c) What is the theoretical probability of the tosses showing:
 - i) heads? _____ ii) tails? _____

Stretch Your Thinking

- **a)** What is the theoretical probability of the pointer landing on:
 - i) A? _____ ii) B? _____
- **b)** Use an opened paper clip as a pointer. Spin it 100 times. Record the results.





.

c) What is the experimental probability of the pointer landing on:

i) A? _____ ii) B? _____



Drawing Shapes on a Coordinate Grid

Quick Review

To describe the position of a shape on a grid, we use **ordered pairs**. The numbers in an ordered pair are called **coordinates**.

The first coordinate tells how far you move right. The second coordinate tells how far you move up.

The point A has coordinates (4, 6). We write: A (4, 6)

Try These

1. Match each ordered pair with a letter on the grid.

8 7

6 5

4

3 2

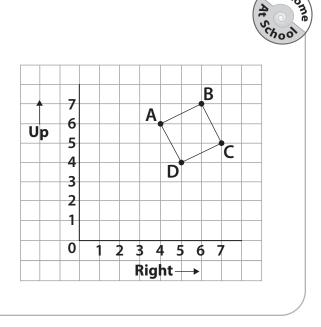
1

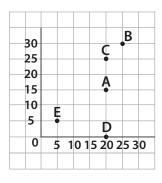
0

2345678

- **a)** (20, 15) _____
- **b)** (25, 30) _____
- **c)** (5, 5) _____
- **d)** (20, 0) _____
- **e)** (20, 25) _____
- **2. a)** Plot each point on the grid.
 - A (2, 3)
 - B (5,7)
 - C (7,7)
 - D (8, 5)
 - E (6, 2)
 - **b)** Join the points in order. Then join E to A.

What figure have you drawn?



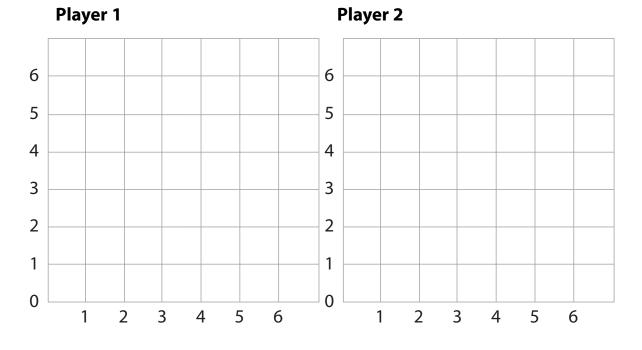


Play this game with a partner. You will need a number cube.

Take turns:

Roll the number cube twice.
 Use the numbers rolled as an ordered pair.
 Plot the point on your grid.

- If you roll an ordered pair which has already been plotted, you miss your turn.
- ► The first player to plot 4 points that form a rectangle is the winner.



Stretch Your Thinking

Write the coordinates of each point on your game grid.

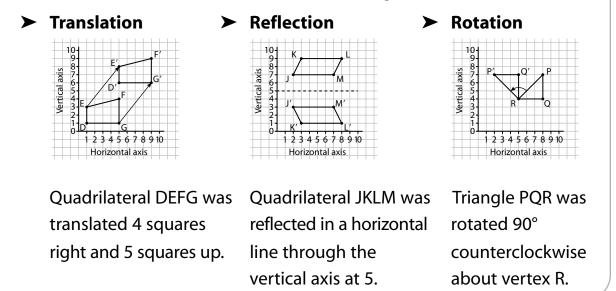
Write the coordinates of each point on your partner's grid.



Transformations on a Coordinate Grid

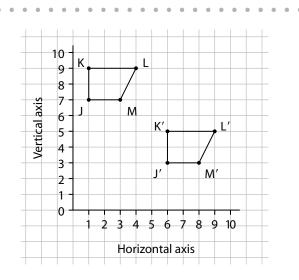
Quick Review

We can show transformations on a coordinate grid.

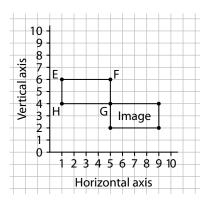


Try These

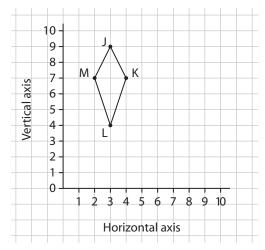
- **1. a)** Identify this transformation.
 - **b)** Write the coordinates of the vertices of the quadrilateral and its image.



1. Describe as many different transformations as you can that would move Rectangle EFGH onto the image.

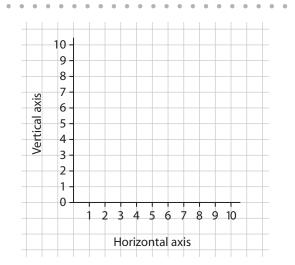


- **a)** Draw the image of Kite JKLM after a 90° turn clockwise about vertex L. Label the vertices of the image.
 - **b)** Write the coordinates of each vertex.
 - **c)** Write the coordinates of the vertices of the image.



Stretch Your Thinking

Draw a shape for which a translation image could also be a reflection image. Draw the image. Write the coordinates of the shape and the image.



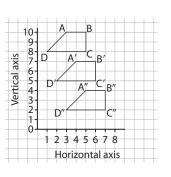


Successive Transformations

Quick Review

The same transformation can be applied to a shape more than once.

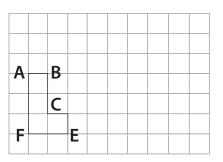
When a shape is transformed 2 or more times, we say the shape undergoes successive transformations. Quadrilateral A"B"C"D" is the image of Quadrilateral ABCD after 2 successive translations.



The same is true for rotations and reflections.

Try These

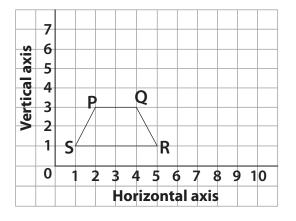
 Make 2 successive translations of 3 squares right and 1 square up.



2. Rotate Trapezoid PQRS 180° about vertex Q.

Then rotate the image 180° about vertex S'.

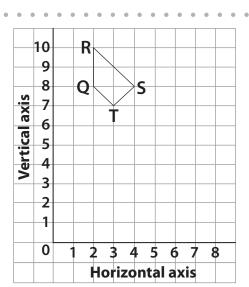
Draw and label each image.



1. Translate the quadrilateral 3 squares right and 3 squares down.

Then translate the image 1 square left and 2 squares down.

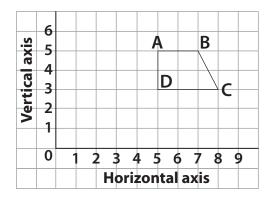
Draw and label each image.



2. Reflect the quadrilateral in a line through AD.

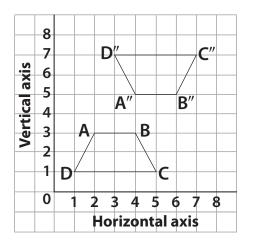
Then reflect the image in a line though C'D.

Then reflect the second image in a line through A"D.



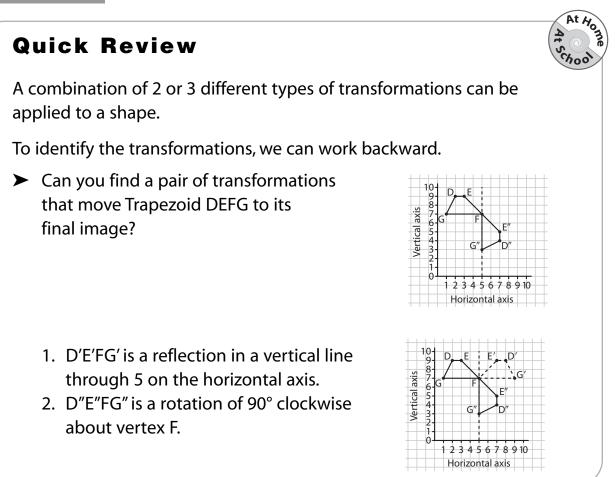
Stretch Your Thinking

Describe 2 successive transformations that move Trapezoid ABCD to its image, A"B"C"D".



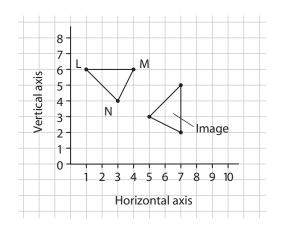


Combining Transformations

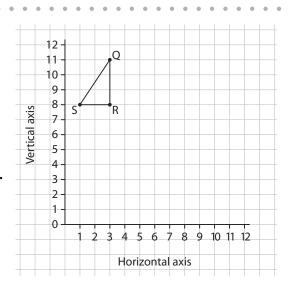


Try These

1. Describe a pair of transformations that move $\triangle LMN$ to its image.



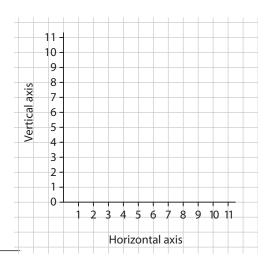
- a) Translate △QRS 3 squares right and 2 squares down. Then reflect the translation image in a vertical line through 7 on the horizontal axis.
 - **b)** List the coordinates of the final image.



2. a) Draw a pentagon whose vertices have these coordinates:

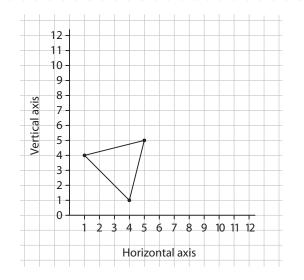
A(4, 10)	B(7, 10)	C(8,8)
D(6, 6)	E(3,8)	

- b) Rotate the pentagon 180° about D. Then translate the rotation image 2 squares left.
- c) List the coordinates of the final image.



Stretch Your Thinking

Apply transformations to the triangle to make a design. Explain how you did it.





Creating Designs

Quick Review

At Home

We can use transformations of one or more shapes to create a design.

Start with Hexagon A.

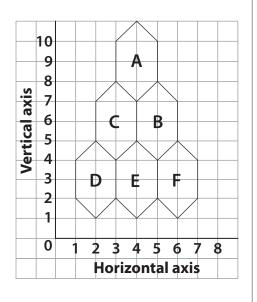
Translate the hexagon 1 square right and 3 squares down to get Image B.

Translate Image B 2 squares left to get Image C.

Translate Image C 1 square left and 3 squares down to get Image D.

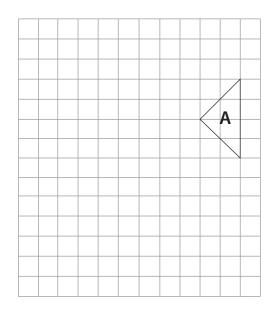
Translate Image D 2 squares right to get Image E.

Translate Image E 2 squares right to get Image F.



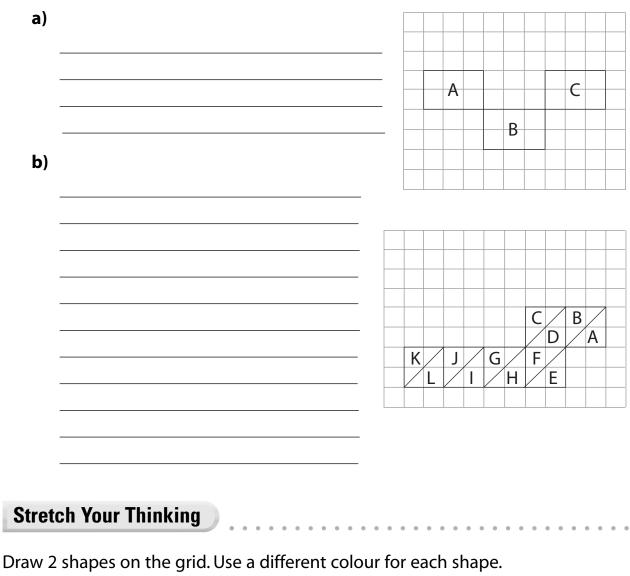
Try These

1. Transform this triangle to create a design. Describe the transformations you used.




1. Describe a set of transformations that could be used to create each design.

.



Transform copies of the shapes to create a design. Describe the transformations you used.



The next 4 pages fold in half to make an 8-page booklet.	2; you took 2 CDs. Seven took 2 CDs.	and you take away 2,	If there are 3 CDs			fou carl cross lines, but you callifot retrace any.	Without Illung your perior:	Call you draw this light without lifting your population	in you draw this figure	Dencil Trail	stands in amazement.	the numbers together as your friend	Flip the cubes over, one by one, and add	on the bottom of the cubes.	The answer is the sum of the numbers	Then, subtract the sum of the top numbers from 35.	add up all the numbers on the top of the cubes.	While you pretend to look through the cubes, mentally	Here's how it works:	on the bottom of the cubes. 5	announce the sum of the numbers 6	After "pondering" for a few minutes,	, , ,	Roll 5 number cubes that have been	cubes to "see" the numbers on the other side.	Tell a friend that you can look through number	It's Amazing!
	Math at Home 1		We learned one MILLION facts today!"	"I can't believe she really thinks	My teacher heard me say,	Well, the other day, by surprise,	Covering my pants?	Could there really be one million holes	Could house one million ants?	Do novi think a lance nile of sand	Could there be one million stringy hairs	Fill the gap beneath my bed?	Would one million hockey cards	Or read one million books?	Could I eat one million candies	How one million truly looks?	Have you ever really wondered										

Math at Home 1

Risky Rules

You'll need:

- 3 sets of number cards, each labelled 0 to 9
- 20 counters
- a list of divisibility rules (below)

The object of the game is to be the first player to get 10 counters.

Before beginning, shuffle the cards, place them face down, and have each player take 2 counters.

On your turn:

- Draw 6 cards from the deck. Place them face down in a row to make a 6-digit number. No peeking!
 - Draw another card. The number on the card represents your divisor.
- 2 counters. If not, give 1 counter to your opponent. Turn over the 6 cards. If the 6-digit number can be divided by your divisor, with no remainder, take

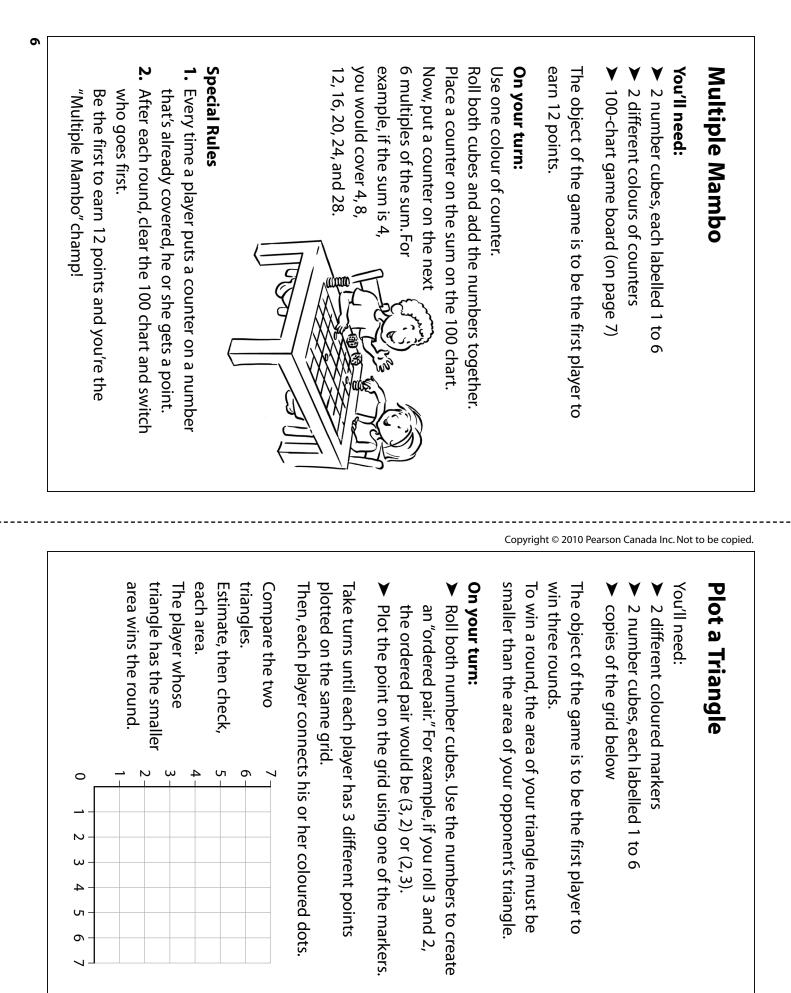
Take turns until one player has 10 counters. If one player loses all his or her counters, start the game again.

A whole number is divisible by: 2 if the number is even **Divisibility Rules**

- 8 if the number represented by the hundreds, tens, and ones digits is **3** if the sum of the digits is divisible by 3
- **9** if the sum of the digits is divisible by 9 |10 if the ones digit is 0 divisible by 8 $m{\mu}$ if the number represented by the tens and ones digits is divisible by $^{\mu}$
 - 5 if the ones digit is 0 or 5
 - 6 if the number is divisible by 2 and by 3

Copyright © 2010 Pearson Canada Inc. Not to be copied.

100	100-Chart	art (Game	e B	Board	70			
-	7	m	4	5	9	7	8	6	10
11	12	13	14	15	16	17	18	19	20
21	22	23	24	25	26	27	28	29	30
31	32	33	34	35	36	37	38	39	40
41	42	43	44	45	46	47	48	49	50
51	52	53	54	55	56	57	58	59	60
61	62	63	64	65	99	67	68	69	70
71	72	73	74	75	76	77	78	79	80
81	82	83	84	85	86	87	88	89	90
16	92	93	94	95	96	76	86	66	100



Boredom Buster 3.2.1—8.65	D be c	How Many Millions?	
Instead of leaving that	You'll need:	ed:	
Saturday paper lying			a paper bag
around, open it up and see	•	a number line (below)	➤ pencils
how many decimal numbers you can find.	•	20 small strips of paper	
.≝	•	ct of the game is to	The object of the game is to have the least number
		of points at the end of the game.	ame.
When you've got a big list, order		u begin, print 20 di	Before you begin, print 20 different numbers, between
the numbers from least to greatest. twenty-seven and		1 million and 3 million, on the paper strips.	ie paper strips.
Do you notice anything interesting? $igl angle$ fifty-four hundreths $igr angle$	Put the s	Put the strips into the bag.	
about twenty-seven	Place the	Place the number line in front of you.	nt of you.
Did You Know?	On your turn:	turn:	
The desert locust is sometimes	Draw a n	umber from the bag	Draw a number from the bag and read it out loud.
considered to be the world's most	Estimate	to mark its position	Estimate to mark its position on the number line.
🗴 🔟 🔟 destructive insect. In fact, large	Take turn	s until each player l	Take turns until each player has a number on the line.
swarms of locusts can gobble up to 20 000 tonnes of	Toss the	coin. If it lands on h	Toss the coin. If it lands on heads, then the player with
grain and plants in just one day!	the great	est number gets a p	the greatest number gets a point. If it lands on tails,
How many days would it take a large swarm to eat	then the	player with the leas	then the player with the least number gets a point.
1 million tonnes? 2 million tonnes?	Play until	Play until all numbers have been used.	been used.
F.Y.l.: 1 tonne = 1000 kg	Tally up y	Tally up your points.	
	The playe	er with the <i>least</i> nur	The player with the <i>least</i> number of points wins!
Look Closely	+	-	-
Which is wider, the top of the shade for the "lamp" or the top of the base?	- 000 000 L	- 000 000 Γ	- 000 000 ε - 000 005 Ζ
If volt are not sure measure to find out.			

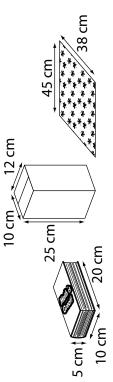
ŝ

The next 4 pages fold in half to make an 8-page booklet.		can sit down?	different way so that the same number of friends	e di saldet fa radmina ames adt apaerire inav de)	inc pattern weeps growing.	Hint: The nattern keens "arowing "	24 extra friends?	12 extra friends? 16 extra friends?	of tables look like if there were	of 4. What might the arrangement	Friends keep arriving in groups		2 more tables.	ioin the group and they add $(M = M = M)$	But wait! Suppose 4 more friends		They quickly pull 2 square tables together.	Inexpectedly 4 friends inin them	They are seated at a square table.	suppose two triends go out for dinner.		A Night Out				water does it take to fill	5 mL, now many drops of			of water to fill a teaspoon.	Suppose it takes 120 drops					
	Fold			 			 			 				 				 			 <u> </u>	ору	ight	© 2	010) Pe	arsc	on C	ana	da In	nc. N	ot t	o be	copi	ed.	
	Math at Home 2			Geometry is neat.	My investigations show that		Wow! Do I feel dizzu	As a line, clear and flat.	1 can imagine a straight angle	A crited Wall famori that	Do I see right angles?	I his pattern's not a bore!	And this 1 know for certain:	Like on this shint Twone	I learned that shapes are all around us,	In a polygon is swell.		There's handlu time to tell.	I heard so many things today,			(う)														

œ



Seth has 2 gifts picked out for Elena, but has only one piece of wrapping paper. Can he wrap either gift, assuming he covers it completely?



Hint: Think about each gift as a rectangular prism. Then, think about its net.


Let's Go Fishing!

Twelve boys and girls went fishing. Altogether they caught 55 fish. Each girl caught 5 fish and each boy caught 4 fish. How many boys and how many girls went fishing?

Hint: Drawing a chart will help you out here!



Copyright to Manual shears a correct of the room



Roman Numeral Challenge

Without lifting your pencil, draw one continuous line to turn the Roman numeral IX into 6.



Add the letter S.

Does the area ever change? Why or why not?	Rearrange them to make a new shape with a smaller perimeter. Now, try to make one with a greater perimeter.	Extra challenge: Trace the shapes of all of the Pattern Blocks and cut them apart.					The shape below is made with Pattern Blocks. If the length of each side of the triangle equals 1 unit, what is the perimeter of the whole shape?	Shape Puzzler
					Сору	right © 2010 Pearson	Canada Inc. Not	to be copied
Time (s) Number of Flaps	Time (s) Number of Flaps		Suppose a 250 times i Complete t		Did You Know?		Arrange 16 toothpicks as shown below. Remove 4 toothpicks so that only 4 tria	Triangle
6		its wings in 2 s, 3 s, and so on. v many times can a honeybee	honeybee can flap its wings about in just 1 s. the table below to show how many times		Know?		5 toothpicks as shown below. toothpicks so that only 4 triangles remain.	Triangle Tangle
7	2	2 s, 3 s es can	can fla elow tc		•	۲ ۲	s as shi so that	U
œ	ω	i, and so o a honeybi	p its wing show ho	"Wait up!"		have to be congruent.	own belov only 4 tri	
9	4	n. ee flap i	s about w many			ongruei	v. angles r	
10	б	ts wing	times			nt.	emain.	

.

σ

Look Closely	
Which is greater, the distance from A to B or the distance	Shape I
from B to C?	٥ ۲
	 a variety of cutouts of shapes a number cube, labelled 1 to 6
	The object of the game is to have the greater number of shapes at the end of the game.
	On your turn:
Believe it or not, they are both the same!	Choose any shape. Roll the cube. Each number represents an attribute.
Fun with Words	1—has 1 or more right angles 4—is concave 2—has more than 1 acute angle 5—has no parallel lines
Look carefully at each group of letters.	3—has parallel lines 6—has 6 sides
Can you figure out what common Math term is "disguised" in each puzzle?	If your shape has the attribute represented by the number on the cube, keep it. If not, put the shape back.
	Take turns until all the shapes are gone. The player with the greater number of shapes wins.
	Extra challenge: At the end of the game, sort your shapes into 2 or
"pair"allel lines scatter plot graph	3 different groups. Challenge other players to guess your sorting rule.
	20202000

4

M
ש
Ŧ
• •
at
Т
0
В
Ω
ω

vath at Ho Up late just for tonight Are the chances very good Like pardon me and please? Or always use polite words I won't have to eat my peas Is it really very likely I'd PROBABLY seal my fate! Luck or probability .. Although I'd like to risk it, Then tell Mom that he was bad? If I mess up all his stuff, That my brother won't be mad Without an argument or fight? Or skip my Math assignment What's the chance that I can stay The odds aren't looking great. 000 0

On the way home, do the same thing

When you get home, look at your data and find the the mean speed the car was travelling for each part of the trip. Ask an older family member to help you calculate total number of minutes it took to travel each way.

What did you find out?

see how the data change each time! Try the experiment on a few more trips to the mall to

So ... is it all in your head, or does it actually take longer sometimes?

œ

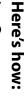
Math at Home 3

Wonder .

Do you ever wonder why, on some days, it seems to

© 2010 Pearson Canada Inc. Not to be copied

you can find out. experiment to see what the trip seems to go really quickly? Conduct your own take "forever" to get to the mall and at other times,





Use a table like the one below to record the speed

(km/h) Speed Time (min) Ν ω 4 СЛ δ $\overline{}$ ω ഗ 10

Fold

Time to Redecorate
 You'll need: > a number cube, labelled 1 to 6 > 2 different coloured pencils or markers > centimetre grid (on page 3)
Design your ideal bedroom on the grid. Be sure to include everything: dressers, bed, desk, night tables, shelves, hamper and maybe even you! When you're done, it's time to reflect, translate, and rotate!
To begin: Choose a piece of furniture to "move" first and roll the number cube. Each number represents a different transformation
Move the item in its new position using a different colour.
If the transformed image does not fit on the grid, roll again until the image does fit.
1—rotate 90° 2—translate left or right 4 and up or down 5 3—reflect (You choose the mirror line.) 4—rotate 180° and translate to any new spot 5—translate left or right 2 and up or down 3 6—You decide how to move it.

Keep choosing new pieces and rolling the cube until everything has a new spot.

everytning has a new spot. What do you think of the new arrangement? Challenge a friend to figure out how to translate, rotate, or reflect each item back to its original position.

Inc. Not to be copied	Pearson Canada] 0102 © 1deinyqo)
-----------------------	----------------	-------------------	---

id								
e Gr								
letre								
Centimetre Grid								
Cen								

Rectangle Rumble	Centimetre Grid
You'll need:	
➤ a pencil and paper ➤ scissors	
 ✓ 3 copies of a centimetre ✓ a paper bag grid (on page 7) 	
The object of the game	
sizes on the grids. Draw as many rectangles as you can on each grid. Draw one diagonal for each rectangle.	
Cut out the rectangles. Then, cut along the diagonals	
triangles into the bag.	
On your turn:	
 Take 2 triangles from the bag. Put them together to see if they make a rectangle. 	
✓ If not choose one of the triangles and keep it	
Special Rule:	
If another player has a triangle that you need, you can take it instead of drawing from the bag.	
Take turns until all the triangles are gone.	
is the winner!	
_	

- - - - -

 bo be copie	aryl: Do you ever feel that you have to go to bed before most other kids?	Pearson (eal?		Think about this:	 How might your data change if you: Surveyed only Kindergarten and Grade 1 students? Conducted the survey the morning after a school 	e, concert that ended late and that a lot of students attended?	אן What else could affect your results? ו.	How Old?	The age of a father and son add up to 66. The digits in the father's age are the digits in the son's age reversed. How old could they be? Hint: There are 3 possible answers.
	Chantal made a deal with her little brother, Daryl: "If I spin the pointer on this spinner and land on a	striped section, you have to clean my room. But, if you spin and land on a black section, l'll clean yours!"	Who's getting the better d	If you were Daryl, how would you change this spinner?		Did You Know?	A pip is the name for one of the spots on dice, playing cards, or dominoes.	How many pips are on a regular die? How many are on 2? On 4? On 8? On 16? Draw a table and see if you can <i>spot</i> a pattern.		

ŝ